

Annual Report

200

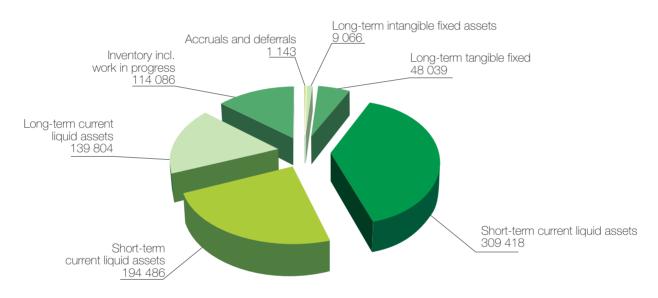
Contents

	Selected financial indicators	2
2.	General Manager's Foreword	3
3.	Development between 1996-2009 (graphs)	4
4.	Finance Manager's comments	5
5.	Company management	6
6.	Organizational structure	7
7.	Company profile	8
8.	Important contracts in 2009	13
9.	Important contracts in 2010	14
10.	EKOL = world triathlon partner	16
11.	Certificates	16
12.	Auditor's reports	17
13.	Financial statements 2009	19
	Annex to account statement for 2009	23
	Annex to consolidated financial statement for 2009	26

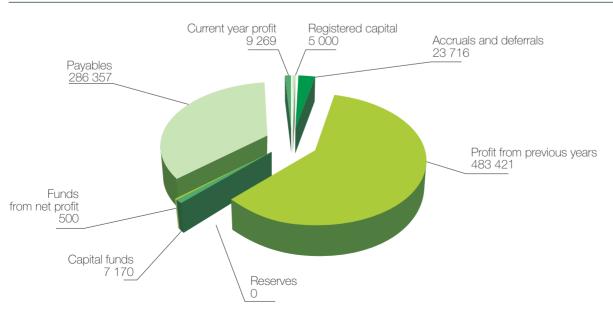
SELECTED FINANCIAL INDICATORS

Index (in thousands CZK)	2009	2008	2007
PRODUCTION AND GOODS SOLD	739 807	828 540	697 444
OF WHICH: REVENUES	803 255	823 161	584 418
OUTPUT CONSUMPTION	606 544	769 905	566 585
ADDED VALUE	76 270	39 315	130 856
NET PROFIT	9 269	15 050	45 320
TOTAL ASSETS	816 042	943 327	829 883
CURRENT ASSETS	617 990	763 170	646 312
LIABILITIES	286 966	440 019	346 176
EQUITY	505 360	498 573	483 707

Structure of assets 2009 (in thousands of CZK): 816 042



Structure of liabilities 2009 (in thousands of CZK): 816 042





GENERAL MANAGER'S FOREWORD

Ladies and gentlemen,

Since 2009, Ekol has had its own specialists in planning, designing, manufacturing and commissioning steam turbines and boilers. Consequently, Ekol, spol. s r.o., is the only company in the Czech Republic with the advantage to supply the market with complete power plants. In the field of power plants Ekol concentrates on trigeneration. This line of business is completed with supplies of gas turbines purchased from renowned world manufacturers. Thus, we are able to design and supply steam gas power plants with the best thermal efficiencies and operation variability.

Our priority in supplying heat & power plants is the individual approach to the customer. Based on the customer's specifications we optimize the thermal cycle in order to achieve the maximum efficiency in both the summer and the winter operation. The price, the time of delivery and, of course, the quality of the supply are our further priorities.

In addition to heat & power plants, Ekol also focuses on piece supplies for steam turbines, steam boilers and spare parts for the said equipment. A considerable market share is represented by biomass technologies using wood chips, straw from different crops and bagasse as fuel. We offer a wide range of individual supplies or complete heat & power plants.

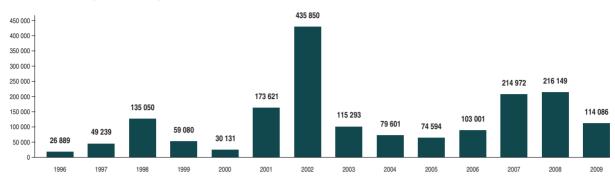
In 2009, the strategic goal of Ekol was reducing the steam turbine and boiler manufacture cost. This commitment is associated with the research and development tasks in the field of thermodynamic and strength calculations and unification which will be continued also in the coming years.

I assess the 2009 results as favorable and express my thanks to all staff members for their achievements. My thanks go also to our customers for their confidence and trust.

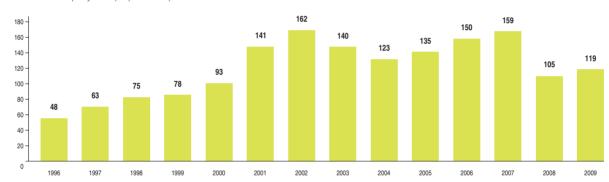
Prof. Ing. Stanislav Veselý, CSc. General Manager, EKOL, spol. s r. o.

DEVELOPMENT 1996-2009

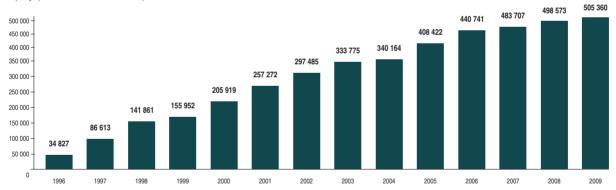
Inventory including work in progress (in thousands CZK)



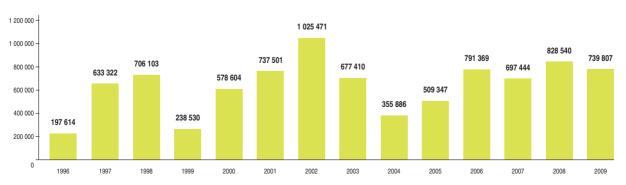
Number of employees (in persons)




Equity (in thousands of CZK)



Production and goods sold (in thousands of CZK)





FINANCE MANAGER'S COMMENTS

Dear business partners,

Part of the present annual report 2009 is an assessment which also gives the view of the development of the company since its establishment.

Although the company can be very positively assessed from the point of view of the development of equity capital as one of the major economic indices, because no decrease has taken place throughout the entire period, it is not easy for me as the finance manager to assess the 2009 results.

Looking at the economic indices, we are aware that the world crisis has not spared our company either – the planned volumes of performances have not been met. It was only the austerity measures that lead to the achievement of acceptable economic results.

As you have already been informed, Ekol expanded its production activity with commissioning a new investment in the EKOL energo subsidiary in 2008, which is responsible for the complete manufacture especially of steam turbines and spare parts for gas turbines.

In the middle of 2009 Ekol decided to expand its power engineering business with boiler supplies. This decision manifests itself of course fully in the 2009 economic indices not only by the increase of wage cost invested in these projects.

But at what other time should we be optimistic than at the time when we are not successful as we would wish to be so that we have enough energy to overcome the negative influences and to achieve the pursued goals.

As it follows from the General Manager's foreword, Ekol has nowadays thanks to its enormous development since 2007 capacities, products and equity capital of its own which give it possibilities to be a much greater player on the market in the field of supplies for power engineering than till now. I believe that thanks to the changes we have invested into we will be able to implement our plans and achieve our goals when the world economic crisis is overcome.

The 2009 results achieved by the group and included in the consolidated financial statements are positive.

In conclusion I would like to thank you, our business partners, for the entrusted orders and cooperation during their implementation. My thanks go also to all employees of Ekol and EKOL energo who are responsible for the realization of orders.

Ing. Gustav Poslušný

Finance Manager, EKOL, spol, s r. o.

COMPANY MANAGEMENT



1



2



3



4



5



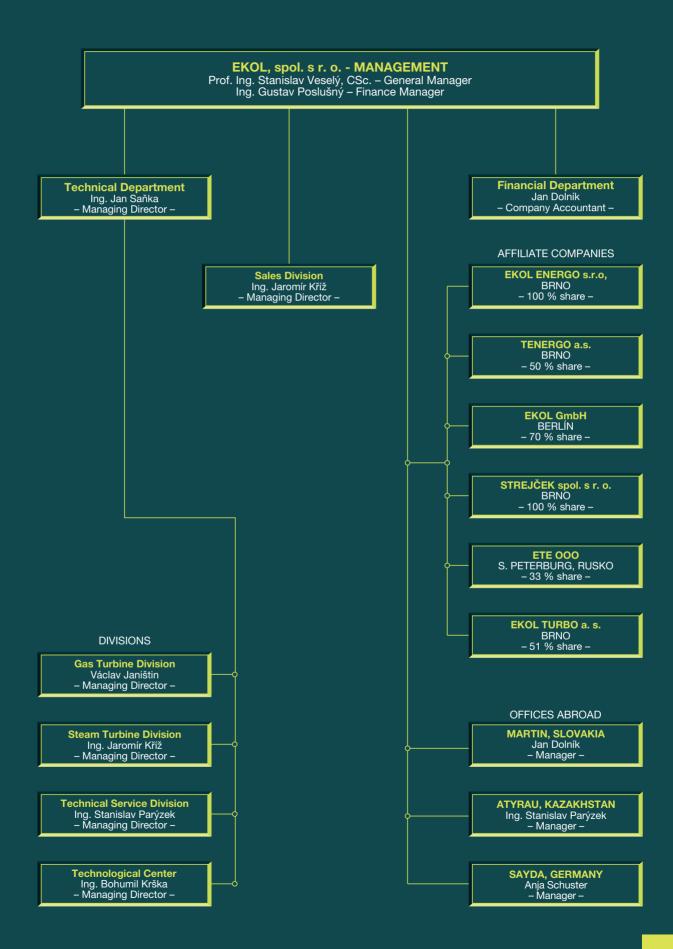
6



7

- 1 Ing. Vratislav Goj
- 2 Ing. Jan Saňka
- 3 Ing. Jaromír Kříž
- 4 Václav Janištin
- 5 Ing. Bohumil Krška
- 6 Ing. Stanislav Parýzek
- 7 Jan Dolník

ORGANIZATIONAL STRUCTURE



I. GAS TURBINES

EKOL purchases gas turbines for its deliveries from world turbine manufacturers. The gas turbines are delivered to the customer on a skid with an acoustic hood incl. design, erection and commissioning.

Gas turbine accessories

The company designs, manufactures and supplies gas turbine accessories for its own deliveries as well as deliveries of other suppliers.

Spare parts

for various types of gas turbines incl. spare parts for their accessories and new recuperators.



Retrofitting older gas turbine types:

- to increase efficiency by installing new recuperators
- to increase power
- more comfortable operation as a result of the replacement of obsolete hydraulic systems by all-electronic systems
- to eliminate adverse effects of gas turbine operation on the environment by:
 - lowering methane emissions by replacing the expansion starting turbine with an electrical starting device
 - reducing oil vapor and aerosol escape to the outside by installing efficient separators
 - reducing NO_x and CO emissions by modifying combustion chamber burners and by supplying new burners with 3rd millennium technologies
 - lowering noise emissions by installing high-quality inlet and exhaust duct noise suppressors and acoustic hoods
 - lowering power consumption by optimizing the oil cooling system and oil pumping system; in cases where the turbine is used to drive a gas compressor, by optimizing the oil supply to the gas compressor stuffing box.





II. STEAM TURBINES

Supplies of steam turbines, accessories or whole turbine halls according to customer's request. Cooperation with customers during the preparation of the design, optimization of the calculation of the turbine size and type according to the conditions at the customer's premises. Preparation of feasibility studies.

Technical support, approach to customers

Our goal is not only to elaborate the design according to the customer's requirements but also to cooperate with the customer during the preparation of offer. We endeavor to offer our customer a solution which they will appreciate especially during operation of the supplied equipment.

Based on the customer's requirement we offer optimization of parameters, the turbine type, the power, operation. The optimization is carried out in association with the other technology especially the steam source (steam boiler), the demand for heat and electricity supply. In connection with the design also the project economy is assessed.

Power output up to 60 MW for generator drive

Our turbine generators are supplied with back-pressure or condensing turbines. Depending on the customer's needs, the turbine generator can be either provided with controlled or non-controlled steam extraction. The speed of turbines with lower outputs is up to 10000 rpm and a gearbox is provided. Turbines with higher outputs are directly coupled to a double-pole generator.

Power output up to 60 MW for mechanical drives

The concept of turbines for driving compressors and pumps is based on turbines for generator drive. The turbine speed is specified according to the demand of the driven machine.

The scope of supply from the turbine proper to the supply of the entire power generating center complies with customers' request.

Spare parts supplies

We supply spare parts for the entire power generating centre with steam turbines. First of all, we supply steam turbine spare blades (both rotor & stator blades); radial and thrust bearings; control system parts; oil system parts, etc.

Inspections and assessment of unit condition and life We perform complete inspections of turbine generators from disassembly of the unit, measuring, assessment of condition of the unit, inspection report, procurement of necessary spare parts, repairs resulting from the inspection report, reassembly and re-commissioning of the unit.



Repairs

We provide both scheduled and emergency repairs of steam turbines of our own design as well as steam turbines made by other manufacturers. The scope of service encompasses everything from standard repairs including for example diagnostics to general overhauls. We also perform repairs on all related turbine equipment.

Retrofits to achieve new operational parameters


On operator's request for change of turbine operating parameters we perform the modification of the turbine encompassing the calculation, design of the new blading and modification of the new flow channel of the turbine with optimization to the newly defined parameters. The features in question are, e.g., the increase of the absorption capacity of the unit, the increase or decrease of extraction pressure, the increase or decrease of steam quantity into the extraction system, etc.

Modernization

We perform modernization of turbine generators in order to approximate them to the state-of-the-art technology (from replacement of individual components, increase of efficiency to adjustment of demands for a fully automatic operation).

Service and repairs

The main activity is focused on complete services in power engineering. The basic principle is to offer the best solution available. In power industry especially cogeneration and trigeneration technologies are being employed at present but at the same time conventional boiler technologies, heat exchanger stations are being upgraded and with the accession to the EU there is a boom in biomass technologies. We at EKOL try to follow all the latest trends and offer complex services in capital investment. Therefore, our division has extended its activity also to the building business – especially building of industrial halls including technological equipment.



III. POWER ENGINEERING UNITS

Conceptual decisions

Technical-economic studies and analyses of co-generation and steam gas power plants

Work preparation

All stages of the design documentation

Work implementation

Complex deliveries based on EPC contracts or sub-deliveries

Cogeneration units

Electric output from 10 to 5000 kW, incl. all accessories

Instrumentation & control and extraction of electric output

Switchboards, cable lines, transformer stations





IV. BOILER DIVISION

Boilers and boiler houses - complete deliveries

Ekol furnishes complete steam, hot water and warm water boiler houses/boilers supplies using the following fuels as energy sources:

- Wood chips and wood waste
- Straw and biomass
- Bagasse
- Liquid and gaseous fuels
- Brown and bituminous coal
- Technological gases
- Waste heat (waste heat recovery boilers)

We offer the following range of general supplies:

- Design for building permission
- Boiler/boiler house planning and design
- Manufacture including supervision as part of the Quality Assurance System
- Equipment supplies and erectioní
- Commissioning
- Warranty and after-warranty service

Steam boilers for power plants or heat & power plants combined with a steam turbine for combined power and heat generation are the boiler division key product.

Boiler modernization and ecologization

We offer and perform modernization and ecologization of boilers.

We furnish the design and the supplies of supplementary heat exchanging surfaces of the existing equipment to improve their efficiency or modifications initiated by the change of the fuel base of the source of heat.

Partial supplies/boiler house and boiler accessories As part of the complete or partial supplies of boiler houses, boilers and their accessories we will design and implement the following supplies:

- I&C
- Condensate systems for steam boiler houses

- Devices for thermal liquidation of waste gases or liquids from technological processes
- Water, steam, hot water and warm water piping
- Heat-exchanger plants
- Technology of thermal feed water treatment plants
- Storage tanks and expansion tanks

As part of our complex supplies we also provide designs, deliveries and erection of following equipment supplied on cooperation basis:


- Boiler house fuel systems (both internal and external)
- Clinker removal
- Dust and soot collection
- Power circuit wirings
- I&C master systems for technological units including links to existing equipment
- Civil part of final deliveries

Spare parts supplies

We supply spare parts:

– for own boilers

 for boilers of other manufacturers according to the original or newly elaborated documentation



V. TECHNICAL SERVICES DIVISION - DESIGN DEPARTMENT, TECHNOLOGICAL CENTER

The turbine generators are designed not only to meet the customer's requirements but also to optimize the whole cycle. This helps to shorten the payback period of initial investments and optimize the total amount of the initial investment.

At present, we experience a considerable increase in requirements for shortening the times of delivery of turbine generators which can only be met with a high rate of unification. This was reason why the Technological Center (TC) was established within the Technical Services Division. Its major task is to unify and standardize the individual steam and gas turbine components. The TC activity is implemented in accordance with the Strategic general plan set up for 2008–2013.

The result of the TC activity is:

- To produce the complete design and manufacture documentation using new innovative elements and technologies for steam turbines.
- To protect the results of own activity patents.

The unified series of steam turbine equipment of own design divided according to the rated output and type of equipment are elaborated step-by-step.

The TC activity encompasses processes from the elaboration of the design standard, the creation or completion of calculation and supporting programs, the creation and completion of design and manufacture documentation to the elaboration of standardized documentation for operation and maintenance.

The result of the successfully managed project will be a compact modular system of individual compatible turbine generator components and subgroups.

Range of technical parameters of EKOL steam turbines from the point of view of the design:

Turbine types: Back-pressure - R

Condensing - K

Extraction – P, T, PP, PT, PR

Output classes: 1, 4, 6, 10, 12, 15, 20, 25,

30, 40, 50, 60 MW Output classes: 3 000–20 000 min⁻¹

Admission steam

reference parameters: 3,5 MPa 435 °C

6,4 MPa 480 °C 9 MPa 535 °C 13 MPa 535 °C



VI. MACHINERY DIAGNOSTICS

The VIBROSERVIS Division offers services in measuring vibrations of industrial machines and equipment, vibration diagnostics, field balancing and alignment of machine couplings.

- Measuring broad-band vibrations
- Frequency analyses of mechanical vibrations
- Vibration analyses depending on machine speed and examining transfer functions using various methods to determine resonance regions
- Field balancing of rigid and flexible rotors without the necessity of machine dismantling
- Coupling alignment by laser device
- Measuring the state of bearings

Periodical diagnostic measurements by means of a data collector to obtain a permanent survey of the vibration situation even in large machinery. Long-term data archiving on a PC, creating trends, monitoring changes of state after completed repairs, etc.

Parallel "on-line" monitoring up to 16 measuring channels for a detailed analysis of more sophisticated units, especially steam and gas turbines.



Based on the results of the measurements we offer the following services:

- Assessment of the state of the machine in conformity with valid standards
- Identification of the reason for the deteriorated or unsatisfactory vibration condition of the machine:
 - Unbalance of rotating parts
 - Incorrect alignment of coupling
 - Faulty mounting of machine (e.g. loose or damaged bedplate, loosened joints, etc.)
 - Damaged bearings
 - Worn gears
 - Incorrect design (e.g. operation in resonance regions, insufficient rigidity of mounting, etc.)
 - Incorrect design (e.g. operation in resonance regions, insufficient rigidity of mounting, etc.)
 - Necessary on-the-spot intervention in cooperation with the operator and subsequent check of the influence of the measure taken.

If more complex measures are required, repeated measurements are to be made to ascertain the condition after the implementation of such measures.

VII. MACHINING OF MACHINE COMPONENTS

We manufacture machine components on CNC machines, especially on lathes, vertical lathes, milling machines, grinding machines and the boring machine.

IMPORTANT CONTRACTS IN 2009

STEAM TURBINES

Dalkia Kolín

Supply of a 0.6 MW back-pressure steam turbine The supply includes the design, turbine hall installation using low-pressure steam boiler parameters.

České Budějovice – G-Team a.s. Heat & Power Plant Supply of a 12 MW back-pressure steam turbine. Turbine hall rehabilitation, complete civil part, cooling circuit including cooling towers and condensing system.

ŽĎAS a.s.

6 MW back-pressure steam turbine retrofit and supply. Supply including the turbine hall rehabilitation.

ENEZA s.r.o.

Steam turbine retrofit for a locality in Turkey.



GAS TURBINES

RWE Transgas Net, a.s., Czech Republic

Supplies and replacement of GT gas turbine inlet duct liners. Supply and erection of bellows, exhaust duct modification. Supply and erection of modified central bearing pedestals for gas turbines, oil filter exchange Installation of starting devices.

Eustream, a.s., Slovakia Supply of GT 750-6 gas turbine spare parts. Supply and installation of low-emission burners for GT750-6 turbines.

Supply and installation of electronic control systems for GT750-6 turbines.

UKRTRANSGAZ, Ukraine

Supply of GT 750-6 gas turbine spare parts.

Lovochemie, a.s., Czech Republic Repair of ST 1CH gas turbine parts. Spare part supplies.

Hnojiva Duslo, spol s.r.o., Slovakia General overhaul of ST 1CH gas turbine generator set.

ZKMK. Kazakhstan

Supply of GT 750-6 gas turbine spare parts.



Arslan - SKB, Kazakhstan Supply of GT 750-6 gas turbine spare parts.

Synthesia, a.s., Czech Republic Supply of GT 750-6 gas turbine spare parts.



BOILER DIVISION

E.S.I.I.C., Egypt

Supply of boiler drums and distributors.

IMPORTANT CONTRACTS 2010

STEAM TURBINES

Kazanj Compressormash

Supply of a 4.5 MW condensing steam turbine for compressor drive. Explosionproof design. Russia

Bučina Zvolen

Supply of a 5.6 MW condensing steam turbine with a controlled extraction. Supply of the turbine hall including air condensing system. Biomass firing project. Slovakia

Bioenergo s.r.o.

Supply of an 11 MW condensing steam turbine. Supply of the turbine hall for biomass fuelled power plant. Slovakia.



Synthos Dwory

Start of the supply of a 29 MW back-pressure steam turbine with controlled extraction. Supply of turbine hall including designs. Poland.

Energetika Třinec

Steam turbine general overhaul.

GAS TURBINES AND POWER ENGINEERING UNITS

NET 4 GAS, a.s., Czech Republic

Supplies and replacement of GT 750-6 gas turbine inlet duct liners.

Supply and erection of bellows.

Supply and erection of modified central bearing pedestals for gas turbines.

Installation of starting devices.

EUSTREAM, a.s., Slovakia

Supply of GT 750-6 gas turbine spare parts. Supply and installation of low-emission burners for GT750-6 turbines.

Supply and installation of electronic control systems for GT750-6 turbines.

UKRTRANSGAZ, Ukrajine

Supply of GT 750-6 gas turbine spare parts.

Lovochemie, a.s., Czech Republic

Repair of ST 1CH gas turbine parts.

VerbundnetzGas AG, Germany

Erection of a super ultra-low emission combustion chamber for a GT 750-6 gas turbine.

Synthesia, a.s., Czech Republic Repair of an ST 1CH turbo compressor.



KAZIMPEX, Kazakhstan

Supply of GT 750-6 gas turbine spare parts.

ZKMK, Kazakhstan

Supply of GT 750-6 gas turbine spare parts.

Belaruskalij Soligorsk, Belarus

Supply of a 7.1 MW cogeneration unit including a waste-heat boiler and flue gas duct.

BOILER DIVISION

OAO NAFTAN, Belarus

Supply of a B201D/N waste-heat boiler.

CHETENG Engineering, s.r.o., Czech Republic

Supply of a B302/N waste-heat boiler to Belarus.

E.S.I.I.C., Egypt

Modification of DIA, Takuma and Mitsubishi boiler fuel systems.

RUP PO Belaruskalij, Belarus

Supply of an RU2 waste-heat boiler.



TRADITIONAL TRIATHLON PARTNER



Back in 1997 EKOL, spol. s r.o. became involved in one of the most progressive sports – the triathlon.

EKOL, spol. s r.o. is the titular partner of the elite European triathlon EKOL TEAM.

In 2008 EKOL, spol. s r.o. became again the general promotional partner of the Czech Triathlon Union!

The EKOL SUPERPRESTIGE race held in Brno has always been part of the elite category of triathlon events. It was three times included in the Triathlon championship Series and four times in the European Cup race.






FILIP OSPALÝ

The only European Triathlon champion from the Czech Republic


- European Triathlon champion
- Two-times European Triathlon runner-up
- Three-times World Cup winner
- Three-times University World Champion



MARTIN KRŇÁVEK

The first World Cup race winner from the Czech Republic

- Three-times World Cup winner
- Two-times bronze medalist and once fourth place from European Championship
- Two fifth places from the World Championship



VENDULA FRINTOVÁ

The only U-23 European Champion from the Czech Republic

- U23 European Champion
- Two-times silver medalist from U23 World Championship
- Winner of a World Cup event



RADKA VODIČKOVÁ

2008 European Rookie of the year

- Sixth place from 2008 European Championship
- 2008 European Duathlon Champion
- Absolute winner of the 2008 European Cup series

CERTIFICATES



AUDIT OF FINANCIAL STATEMENT AT 31, 12, 2009



Tel.: +420 541 235 273 Fax: +420 541 235 745 www.bdoca.cz BDO Prima CA s. r. o. Marie Stejskalové 14 Brno 616 00

External Auditor's Report

Attention of EKOL, spol. s r.o. shareholders

We have audited the financial statements of EKOL, spol. s r.o., i.e. the balance sheet as at 31. 12. 2009, the profit and loss statement, the survey of changes of equity and the cash flow survey for the period from 1.1.2009 till 31.12.2009 and the appendix to this financial statement including the description of the applied significant accounting methods.

Responsibility of the statutory body of the accounting entity for the financial statements

The preparation and the true representation of the financial statement in compliance with the Czech legislation is the responsibility of the statutory body of EKOL, spol. s r.o.. A part of the said responsibility is to propose, introduce and implement internal audit of the preparation and true representation of the financial statements in order to ensure that no material inaccuracies caused by fraud or mistake are included, to select and exercise appropriate accounting methods and to carry out reasonable accounting estimates.

Auditor's responsibility

Our task is to give an opinion on the present financial statements based on the performed audit. We have performed the audit in compliance with the Act on Auditors, the International Auditing Standards and related implementation clauses of the Chamber of Auditors of the Czech Republic. According to the said legislation, we are obliged to abide by ethical standards and to plan the audit in order to acquire reasonable certainty that the financial statement does not contain material inaccuracies.

The audit includes the performance of auditing processes, the purpose of which is to acquire evidence with respect to the amounts and facts stated in the financial statement. The selection of the auditing processes depends on the discretion of the auditor, including the assessment of risks that the financial statement contains material inaccuracies caused by fraud or mistake. During the assessment of such risks the auditor takes into account internal audits relevant for the preparation and true representation of the financial statement. The objective of the assessment of internal audits is to suggest appropriate auditing methods, not to comment on the effectiveness of the internal audit. The audit also includes the assessment of the appropriateness of applied accounting methods, the adequacy of accounting estimates carried out by the management and also the assessment of the overall presentation of the financial statement.

We believe that the acquired evidence constitutes a satisfactory and adequate basis for expressing our opinion.

Auditor's opinion

In our opinion, the financial statement presents a true and fair image of assets, liability, equity and financial situation of EKOL, spol. s r.o. as at 31. 12. 2009 and its costs, revenues and results of its business and cash flows in for the period between 1.1.2009 and 31.12.2009 in compliance with the Czech accounting legislation.

Brno, July 29, 2010

BDO Prima CA s. r. o., Auditor's Certificate No. 305

Represented by:

Ing. Jiří Kadlec

Auditor, Certificate No.1246



AUDIT OF CONSOLIDATED FINANCIAL STATEMENT AT 31, 12, 2009



Tel.: +420 541 235 273 Fax: +420 541 235 745 www.bdoca.cz BDO CA s. r. o. Marie Stejskalové 14 Brno 616 00

External Auditor's Report

on auditing the consolidated financial statements of the group of EKOL companies at 31.12.2009

Companies whose consolidated financial statements for 2009 have been audited:

Company nameRegistered addressEKOL, spol. s r.o.Brno, Křenová 65EKOL energo s.r.o.Brno, Křenová 65Strejček spol. s r.o.Brno, Křenová 65EKOL, spol. s r.o.Martin, Hečkova 2EKOL TURBO a.s.Brno, Křenová 65TENERGO Brno, a.s.Brno, Křenová 65

Audited period: 1. 1. 2009 - 31. 12. 2009

Objective of audit, its scope and specification of responsibility:

We have audited the attached consolidated financial statements of the group of EKOL companies, i.e. the consolidated balance sheet as at 31.12.2009, the consolidated profit and loss account for the period from 1.1.2009 till 31.12.2009 and the appendix to this financial statement including the description of applied significant accounting methods. The data on the group of EKOL companies are given in the appendix to this financial statement.

The consolidating entity of the group of EKOL companies consisted of the following trading companies at 31.12.2009:

Parent company: EKOL, spol. s r.o.
Subsidiaries: EKOL energo s.r.o.
Strejček spol. s r.o.
EKOL TURBO a.s.
EKOL, spol. s r.o.
Affiliate company: TENERGO Brno, a.s.

Responsibility of the statutory body of the accounting entity for the financial statements

The preparation and the true representation of the consolidated financial statements in compliance with the Czech legislation is the responsibility of the statutory body of the parent company. A part of the said responsibility is to propose, introduce and implement internal audits of the preparation and true representation of the consolidated financial statements in order to ensure that no material inaccuracies caused by fraud or mistake are included, to select and exercise appropriate accounting methods and to carry out reasonable accounting estimates.

Auditor's responsibility

Our task is to give an opinion on the present consolidated financial statements based on the performed audit. We have performed the audit in compliance with the Act on Auditors, the International Auditing Standards and related implementation clauses of the Chamber of Auditors of the Czech Republic. According to said legislation, we are obliged to abide by ethical standards and to plan the audit in order to acquire reasonable certainty that the consolidated financial statements do not contain material inaccuracies.

The audit includes the performance of auditing processes, the purpose of which is to acquire evidence with respect to the amounts and facts stated in the consolidated financial statements. The selection of the auditing processes depends on the discretion of the auditor, including the assessment of risks that the financial statement contains material inaccuracies caused by fraud or mistake. During the assessment of such risks the auditor takes into account internal audits relevant for the preparation and true representation of the consolidated financial statements. The objective of the assessment of internal audits is to suggest appropriate auditing methods, not to comment on the effectiveness of the internal audit.

The audit also includes the assessment of the appropriateness of applied accounting methods, the adequacy of accounting estimates carried out by the management and also the assessment of the overall presentation of the consolidated financial statements.

We are convinced that the acquired evidence constitutes a satisfactory and adequate basis for expressing our opinion.

Auditor's opinion

In our opinion, the consolidated financial statements present in all material respects a true and fair image of assets, liability, equity and financial situation of the group of EKOL companies at 31.12.2009 and its costs, revenues and results of its business and cash flows in 2009 in compliance with the Czech accounting legislation.

Brno, September 17, 2010

BDO CA s. r. o. represented by:

Ing. Jiří Kadlec

Auditor, Certificate No.1246







FINANCIAL STATEMENTS





ANNEX TO FINANCIAL STATEMENT 2009

ANNEX TO CONSOLIDATED FINANCIAL STATEMENT 2009

BALANCE SHEET AS AT 31. 12. 2009 - Assets

TOTAL ASSETS	(in thousands CZK)			2009		2008	2007
B. LONG-TERM ASSETS 297 172 -100 263 196 909 179 077 181 644			gross	correction	net	net	net
B.I. Long-term intangible assets 36 617 -27 551 9 066 7 323 6 840 B.I.3. Software 25 010 -17 766 7 224 5 833 4 387 B.I.4. Valuable rights 10 543 -9 612 931 1 490 2 453 B.I.6. Other long-term intangible assets 1 064 -153 911 0 0 B.I.1. Long-term tangible assets 1 075 -72 712 48 039 53 56 157 589 B.II.1. Land 244 0 244 244 15 517 B.II.2. Buildings, halls and structures 43 733 -21 172 32 561 33 943 117 347 B.II.3. Long-term tangible assets under construction 0 0 0 486 1 482 B.III.1. Long-term tangible assets under construction 0 0 0 486 1 482 B.III.2. Long-term tangible assets under construction 0 0 0 0 486 1 482 B.III.1.	TOTAL	ASSETS	919 384	-103 342	816 042	943 327	829 883
B.I.3. Software 25 010 -17 786 7 224 5 833 4 387 B.I.4. Valuable rights 10 543 -9612 931 1 490 2 453 B.I.5. Other long-term intangible assets 1 064 -153 911 0 0 B.I.7. Intangible long-term assets under construction 0 0 0 0 0 0 B.II. Long-term tangible assets 120 751 -72 712 48 039 53 596 157 589 B.II.1. Land 244 0 244 244 15 517 B.II.2. Buildings, halls and structures 43 733 -21 172 32 561 33 943 117 347 B.II.3. Machinery, equipment, vehicles, turniture and fixtures 66 774 -51 540 15 234 18 913 23 243 B.II.7. Long-term tangible assets under construction 0 0 0 0 0 0 496 1 482 B.III. Long-term financial assets 139 804 0 139 804 118 158 17 215 B.III.1. Long-term financial assets 139 804 0 134 712 113 066 11 660 B.III.2. Shares and ownership interests in enterprises with controlling & governing influence 5 092 0 5 092 5 092 5 555 B.III.2. Shares and ownership interests in enterprises with substantial influence 5 092 0 5 092 5 092 5 555 C. CURRENT ASSETS 621 069 -3 079 617 990 763 170 646 312 C.I. Inventory 114 086 0 114 086 216 149 214 972 C.I.1. Materialn progress and semi-finished products 312 497 -3 079 309 418 415 698 361 043 C.III. Trace receivables 312 497 -3 079 309 418 415 698 361 043 C.III.1. Trace receivables 5 3 488 0 5 3 488 54 094 88 381 C.III.2. Receivables from enterprises with substantial influence 5 3 488 0 5 3 488 54 094 88 381 C.III.3. Receivables from partners and participants in an association 1 115 0 1 115 0 0 0 0 0 0 0 0 0	В.	LONG-TERM ASSETS	297 172	-100 263	196 909	179 077	181 644
B.I.4. Valuable rights 10 543 9-612 931 1 490 2 453 B.I.6. Other long-term intangible assets 1 064 -153 911 0 0 0 B.I.7. Intangible long-term assets under construction 0 0 0 0 0 0 0 0 B.II. Long-term tangible assets 120 761 -72 712 48 039 53 596 157 589 B.II.1. Land 244 0 0 244 244 15 517 B.II.2. Buildings, halls and structures 43 733 -21 172 32 561 33 943 117 347 B.II.3. Machinery, equipment, vehicles, furniture and fixtures 66 774 -51 540 15 234 18 913 23 243 B.II.7. Long-term tangible assets under construction 0 0 0 0 496 1 482 B.II.8. Long-term fangible assets under construction 0 0 0 0 496 1 482 B.III.1. Shares and ownership interests in enterprises with controlling & governing influence 134 712 0 134 712 113 066 11 660 B.III.2. Shares and ownership interests in enterprises with substantial influence 5 092 0 5 092 5 092 5 555 C. CURRENT ASSETS 621 669 -3 079 617 990 763 170 646 312 C.I. Inventory 114 086 0 114 086 216 149 214 972 C.I. Inventory 114 086 0 114 086 216 149 214 972 C.I. Work-in-progress and semi-finished products 92 739 0 92 739 160 679 177 878 C.III. Short-term receivables 312 497 -3 079 309 418 415 698 361 043 C.III.1. Trade receivables from enterprises with substantial influence 0 0 0 0 0 0 0 C.III.3. Receivables from enterprises with substantial influence 0 0 0 0 0 0 0 C.III.4. Receivables from enterprises with substantial influence 0 0 0 0 0 0 C.III.5. Receivables from enterprises with substantial influence 0 0 0 0 0 0 C.III.6. Due from state - tax receivables 7 006 0 7 006 7 028 2 009 C.III.6. Due from state - tax receivables 7 006 0 7 006 7 028 2 009 C.III.7. Short-term provided advances 54 010 0 9 4 86 13 132 3 70 297 C.III.8.	B.I.	Long-term intangible assets	36 617	-27 551	9 066	7 323	6 840
B.I.6. Other long-term intangible assets 1 064 -153 911 0 0 0 0 0 0 0 0 0 0 0 0 0 0 0 0 0 0	B.I.3.	Software	25 010	-17 786	7 224	5 833	4 387
B.I.F. Intangible long-term assets under construction Co. Co. Current tangible assets Co. Co. Current tangible assets Co. Co. Current tangible Co. Co. Current tangible assets Co. Co. Co. Current tangible assets Co.	B.I.4.	Valuable rights	10 543	-9 612	931	1 490	2 453
B.II. Long-term tangible assets 120 751 -72 712 48 039 53 596 157 589 B.II.1. Land 244 0 244 244 15 517 B.II.3. Buildings, halls and structures 43 733 -21 172 32 561 33 943 117 347 B.II.7. Long-term tangible assets under construction 0 0 0 496 1 482 B.III.1. Long-term tinancial assets 139 804 0 139 804 118 158 17 215 B.III.2. Shares and ownership interests in enterprises with controlling & governing influence 134 712 0 134 712 113 066 11 660 B.III.2. Shares and ownership interests in enterprises with substantial influence 5 092 0 5 092 5 092 5 555 C. CURRENT ASSETS 621 069 -3 079 617 990 763 170 646 312 C.I. Inventory 114 086 0 114 086 216 149 214 972 C.I. Work-in-progress and semi-finished products 92 739 0	B.I.6.	Other long-term intangible assets	1 064	-153	911	0	0
B.II.1. Land Cand Cand	B.I.7.	Intangible long-term assets under construction	0	0	0	0	0
B.II.2. Buildings, halls and structures 43 733 -21 172 32 561 33 943 117 347 B.II.3. Machinery, equipment, vehicles, furniture and fixtures 66 774 -51 540 15 234 18 913 23 243 B.II.7. Long-term tangible assets under construction 0 0 0 496 1 482 B.III. Long-term financial assets 139 804 0 139 804 118 158 17 215 B.III.1. Shares and ownership interests in enterprises with controlling & governing influence 134 712 0 134 712 113 066 11 660 B.III.2. Shares and ownership interests in enterprises with substantial influence 5 092 0 5 092 5 092 5 555 C. CURRENT ASSETS 621 069 -3 079 617 990 763 170 646 312 C.I. Inventory 114 086 0 114 086 216 149 214 972 C.I.1. Materials 20 161 0 20 161 51 719 37 092 C.I.2. Work-in-progress and semi-finished products 92 739 0 92 739 160 679 177 878 C.III. Short-term receivables 312 497 -3 079 309 418 415 698 361 043 C.III.1. Trade receivables 200 747 -3 079 197 668 205 309 200 622 C.III.3. Receivables - from enterprises with substantial influence 53 488 0 53 488 54 094 88 381 C.III.3. Receivables from enterprises with substantial influence 53 488 0 53 488 54 094 88 381 C.III.3. Receivables from partners and participants in an association 1 115 0 1 115 1 115 0 C.III.6. Due from state – tax receivables 4 608 0 1 4 608 16 166 18 512 C.III.7. Short-term provided advances 54 010 0 54 010 129 640 47 419 C.III.8. Estimated accrued revenues 8 477 0 8 477 2 346 0 C.III.9. Other receivables 7 006 0 7 006 7 028 2 309 C.IV. Short-term financial assets 194 486 0 194 486 131 323 70 297 C.IV.1 Cash 70 1 0 70 1 990 802 C.IV.2 Bank accounts 193 785 0 193 785 130 333 65 411 D.I. ACCRUALS 1 143 0 1 143 1 080 1 927 D.I.1 Deferred expenses 2	B.II.	Long-term tangible assets	120 751	-72 712	48 039	53 596	157 589
B.II.3. Machinery, equipment, vehicles, furniture and fixtures 66 774 -51 540 15 234 18 913 23 243 18 II.7 Long-term tangible assets under construction 0 0 0 496 1 482 17 215 18 III.1 Long-term financial assets 139 804 0 139 804 118 158 17 215 18 III.1 Shares and ownership interests in enterprises with controlling & governing influence 134 712 0 134 712 113 066 11 660 11 660 11 600 11 6	B.II.1.	Land	244	0	244	244	15 517
Furniture and fixtures 66 774 -51 540 15 234 18 913 23 243	B.II.2.	Buildings, halls and structures	43 733	-21 172	32 561	33 943	117 347
B.II.7. Long-term tangible assets under construction 0 0 0 496 1 482	B.II.3.	Machinery, equipment, vehicles,					
B.III. Long-term financial assets 139 804 0 139 804 118 158 17 215		furniture and fixtures	66 774	-51 540	15 234	18 913	23 243
B.III.1. Shares and ownership interests in enterprises with controlling & governing influence 134 712 0 134 712 113 066 11 660 B.III.2. Shares and ownership interests in enterprises with substantial influence 5 092 0 5 092 5 092 5 555 5 092 5 092 5 555	B.II.7.	Long-term tangible assets under construction	0	0	0	496	1 482
With controlling & governing influence	B.III.	Long-term financial assets	139 804	0	139 804	118 158	17 215
B.III.2. Shares and ownership interests in enterprises with substantial influence 5 092 0 5 092 5 092 5 555	B.III.1.	Shares and ownership interests in enterprises					
C. CURRENT ASSETS 621 069 -3 079 617 990 763 170 646 312		with controlling & governing influence	134 712	0	134 712	113 066	11 660
C. CURRENT ASSETS 621 069 -3 079 617 990 763 170 646 312 C.I. Inventory 114 086 0 114 086 216 149 214 972 C.I.1. Materials 20 161 0 20 161 51 719 37 092 C.I.2 Work-in-progress and semi-finished products 92 739 0 92 739 160 679 177 878 C.III. Short-term receivables 312 497 -3 079 309 418 415 698 361 043 C.III.1 Trade receivables 200 747 -3 079 197 668 205 309 200 622 C.III.2 Receivables - from enterprises with controlling & governing influence 53 488 0 53 488 54 094 88 381 C.III.3 Receivables from enterprises with substantial influence 0 0 0 0 0 3 800 C.III.4 Receivables from partners and participants in an association 1115 0 1115 1115 0 C.III.6 Due from state – tax receivables 4 608 0 4 608 16 166 18 512 C.III.7 Short-term provided advances 54 010 0 54 010 129 640 47 419 C.III.8 Estimated accrued revenues 8 477 0 8 477 2 346 0 C.III.9 Other receivables 7 006 0 7 006 7 028 2 309 C.IV. Short-term financial assets 194 486 0 194 486 131 323 70 297 C.IV.1 Cash 701 0 701 990 802 C.IV.2 Bank accounts 193 785 0 193 785 130 333 65 411 D.I. ACCRUALS 1143 0 1143 1 080 1 927 D.I.1 Deferred expenses 297 0 297 512 1 914	B.III.2.	Shares and ownership interests					
C.I. Inventory 114 086 0 114 086 216 149 214 972 C.I.1. Materials 20 161 0 20 161 51 719 37 092 C.I.2 Work-in-progress and semi-finished products 92 739 0 92 739 160 679 177 878 C.III. Short-term receivables 312 497 -3 079 309 418 415 698 361 043 C.III.1. Trade receivables 200 747 -3 079 197 668 205 309 200 622 C.III.2. Receivables – from enterprises with controlling & governing influence 53 488 0 53 488 54 094 88 381 C.III.3. Receivables from enterprises with substantial influence 0 0 0 0 3 800 C.III.4. Receivables from partners and participants in an association 1 115 0 1 115 1 115 0 C.III.4. Due from state – tax receivables 4 608 0 4 608 16 166 18 512 C.III.7. Short-term provided advances 54 010 0 54 010 129 640 47 419 C.III.9. Other receivables </td <td></td> <td>in enterprises with substantial influence</td> <td>5 092</td> <td>0</td> <td>5 092</td> <td>5 092</td> <td>5 555</td>		in enterprises with substantial influence	5 092	0	5 092	5 092	5 555
C.I.1. Materials 20 161 0 20 161 51 719 37 092 C.I.2 Work-in-progress and semi-finished products 92 739 0 92 739 160 679 177 878 C.III. Short-term receivables 312 497 -3 079 309 418 415 698 361 043 C.III.1. Trade receivables 200 747 -3 079 197 668 205 309 200 622 C.III.2. Receivables – from enterprises with controlling & governing influence 53 488 0 53 488 54 094 88 381 C.III.3. Receivables from enterprises with substantial influence 0 0 0 0 3 800 C.III.4. Receivables from partners and participants in an association 1 115 0 1 115 1 115 0 C.III.6. Due from state – tax receivables 4 608 0 4 608 16 166 18 512 C.III.7. Short-term provided advances 54 010 0 54 010 129 640 47 419 C.III.8. Estimated accrued revenues -8 477 0 -8 477 2 346 0 C.IV. Short-term	C.	CURRENT ASSETS	621 069	-3 079	617 990	763 170	646 312
C.I.2 Work-in-progress and semi-finished products 92 739 0 92 739 160 679 177 878 C.III. Short-term receivables 312 497 -3 079 309 418 415 698 361 043 C.III.1. Trade receivables 200 747 -3 079 197 668 205 309 200 622 C.III.2. Receivables - from enterprises with controlling & governing influence 53 488 0 53 488 54 094 88 381 C.III.3. Receivables from enterprises with substantial influence 0 0 0 0 0 3 800 C.III.4. Receivables from partners and participants in an association 1 115 0 1 115 1 115 0 C.III.6. Due from state – tax receivables 4 608 0 4 608 16 166 18 512 C.III.7. Short-term provided advances 54 010 0 54 010 129 640 47 419 C.III.8. Estimated accrued revenues -8 477 0 -8 477 2 346 0 C.IV. Short-term financial assets 194 486 0 194 486 131 323 70 297	C.I.	Inventory	114 086	0	114 086	216 149	214 972
C.III. Short-term receivables 312 497 -3 079 309 418 415 698 361 043 C.III.1. Trade receivables 200 747 -3 079 197 668 205 309 200 622 C.III.2. Receivables – from enterprises with controlling & governing influence 53 488 0 53 488 54 094 88 381 C.III.3. Receivables from enterprises with substantial influence 0 0 0 0 0 3 800 C.III.4. Receivables from partners and participants in an association 1 115 0 1 115 1 115 0 C.III.6. Due from state – tax receivables 4 608 0 4 608 16 166 18 512 C.III.7. Short-term provided advances 54 010 0 54 010 129 640 47 419 C.III.8. Estimated accrued revenues -8 477 0 -8 477 2 346 0 C.IV. Short-term financial assets 194 486 0 194 486 131 323 70 297 C.IV.1. Cash 701 701	C.I.1.	Materials	20 161	0	20 161	51 719	37 092
C.III.1. Trade receivables 200 747 -3 079 197 668 205 309 200 622 C.III.2. Receivables – from enterprises with controlling & governing influence 53 488 0 53 488 54 094 88 381 C.III.3. Receivables from enterprises with substantial influence 0 0 0 0 0 3 800 C.III.4. Receivables from partners and participants in an association 1 115 0 1 115 1 115 0 C.III.6. Due from state – tax receivables 4 608 0 4 608 16 166 18 512 C.III.7. Short-term provided advances 54 010 0 54 010 129 640 47 419 C.III.8. Estimated accrued revenues -8 477 0 -8 477 2 346 0 C.III.9. Other receivables 7 006 0 7 006 7 028 2 309 C.IV. Short-term financial assets 194 486 0 194 486 131 323 70 297 C.IV.1. Cash 701 0 701 990 802 C.IV.2. Bank accounts 193 785 <td>C.I.2</td> <td>Work-in-progress and semi-finished products</td> <td>92 739</td> <td>0</td> <td>92 739</td> <td>160 679</td> <td>177 878</td>	C.I.2	Work-in-progress and semi-finished products	92 739	0	92 739	160 679	177 878
C.III.2. Receivables – from enterprises with controlling & governing influence 53 488 0 53 488 54 094 88 381 C.III.3. Receivables from enterprises with substantial influence 0 0 0 0 0 0 0 3 800 C.III.4. Receivables from partners and participants in an association 1115 0 1115 1115 0 C.III.6. Due from state – tax receivables 4 608 0 4 608 16 166 18 512 C.III.7 Short-term provided advances 54 010 0 54 010 129 640 47 419 C.III.8. Estimated accrued revenues -8 477 0 -8 477 2 346 0 C.III.9. Other receivables 7 006 0 7 006 7 028 2 309 C.IV. Short-term financial assets 194 486 0 194 486 131 323 70 297 C.IV.1 Cash 701 0 701 990 802 C.IV.2. Bank accounts 193 785 0 193 785 130 333 65 411 D.I. ACCRUALS 1143 0 1143 1 080 1 927 D.I. Deferred expenses 297 0 297 512 1 914	C.III.	Short-term receivables	312 497	-3 079	309 418	415 698	361 043
controlling & governing influence 53 488 0 53 488 54 094 88 381 C.III.3. Receivables from enterprises with substantial influence 0 0 0 0 0 3 800 C.III.4. Receivables from partners and participants in an association 1 115 0 1 115 1 115 0 C.III.6. Due from state – tax receivables 4 608 0 4 608 16 166 18 512 C.III.7 Short-term provided advances 54 010 0 54 010 129 640 47 419 C.III.8. Estimated accrued revenues -8 477 0 -8 477 2 346 0 C.III.9. Other receivables 7 006 0 7 006 7 028 2 309 C.IV. Short-term financial assets 194 486 0 194 486 131 323 70 297 C.IV.1 Cash 701 0 701 990 802 C.IV.2. Bank accounts 193 785 0 193 785 130 333 65 411 D.I. ACCRUALS 1 143 0 1 143 1 080 1 927 D.I.1. Deferred expenses 297 0 297 512 1 914 </td <td>C.III.1.</td> <td>Trade receivables</td> <td>200 747</td> <td>-3 079</td> <td>197 668</td> <td>205 309</td> <td>200 622</td>	C.III.1.	Trade receivables	200 747	-3 079	197 668	205 309	200 622
C.III.3. Receivables from enterprises with substantial influence 0 0 0 0 0 0 3 800 C.III.4. Receivables from partners and participants in an association 1 1 115 0 1 115 1 115 0 C.III.6. Due from state – tax receivables 4 608 0 4 608 16 166 18 512 C.III.7 Short-term provided advances 54 010 0 54 010 129 640 47 419 C.III.8. Estimated accrued revenues -8 477 0 -8 477 2 346 0 C.III.9. Other receivables 7 006 0 7 006 7 028 2 309 C.IV. Short-term financial assets 194 486 0 194 486 131 323 70 297 C.IV.1 Cash 701 0 701 990 802 C.IV.2. Bank accounts 193 785 0 193 785 130 333 65 411 D.I. ACCRUALS 1 143 0 1 143 1 080 1 927 D.I.1. Deferred expenses 297 0 297 512 1 914	C.III.2.	Receivables - from enterprises with					
substantial influence 0 0 0 0 0 3 800 C.III.4. Receivables from partners and participants in an association 1 115 0 1 115 1 115 0 C.III.6. Due from state – tax receivables 4 608 0 4 608 16 166 18 512 C.III.7 Short-term provided advances 54 010 0 54 010 129 640 47 419 C.III.8. Estimated accrued revenues -8 477 0 -8 477 2 346 0 C.III.9. Other receivables 7 006 0 7 006 7 028 2 309 C.IV. Short-term financial assets 194 486 0 194 486 131 323 70 297 C.IV.1 Cash 701 0 701 990 802 C.IV.2. Bank accounts 193 785 0 193 785 130 333 65 411 D.I. ACCRUALS 1 143 0 1 143 1 080 1 927 D.I.1. Deferred expenses 297 0 297 512 1 914		controlling & governing influence	53 488	0	53 488	54 094	88 381
C.III.4. Receivables from partners and participants in an association 1 115 0 1 115 1 115 0 C.III.6. Due from state – tax receivables 4 608 0 4 608 16 166 18 512 C.III.7 Short-term provided advances 54 010 0 54 010 129 640 47 419 C.III.8. Estimated accrued revenues -8 477 0 -8 477 2 346 0 C.III.9. Other receivables 7 006 0 7 006 7 028 2 309 C.IV. Short-term financial assets 194 486 0 194 486 131 323 70 297 C.IV.1 Cash 701 0 701 990 802 C.IV.2. Bank accounts 193 785 0 193 785 130 333 65 411 D.I. ACCRUALS 1 143 0 1 143 1 080 1 927 D.I.1. Deferred expenses 297 0 297 512 1 914	C.III.3.	Receivables from enterprises with					
participants in an association 1 115 0 1 115 1 115 0 C.III.6. Due from state – tax receivables 4 608 0 4 608 16 166 18 512 C.III.7 Short-term provided advances 54 010 0 54 010 129 640 47 419 C.III.8. Estimated accrued revenues -8 477 0 -8 477 2 346 0 C.III.9. Other receivables 7 006 0 7 006 7 028 2 309 C.IV. Short-term financial assets 194 486 0 194 486 131 323 70 297 C.IV.1 Cash 701 0 701 990 802 C.IV.2. Bank accounts 193 785 0 193 785 130 333 65 411 D.I. ACCRUALS 1 143 0 1 143 1 080 1 927 D.I.1. Deferred expenses 297 0 297 512 1 914		substantial influence	0	0	0	0	3 800
C.III.6. Due from state – tax receivables 4 608 0 4 608 16 166 18 512 C.III.7 Short-term provided advances 54 010 0 54 010 129 640 47 419 C.III.8. Estimated accrued revenues -8 477 0 -8 477 2 346 0 C.III.9. Other receivables 7 006 0 7 006 7 028 2 309 C.IV. Short-term financial assets 194 486 0 194 486 131 323 70 297 C.IV.1 Cash 701 0 701 990 802 C.IV.2. Bank accounts 193 785 0 193 785 130 333 65 411 D.I. ACCRUALS 1 143 0 1 143 1 080 1 927 D.I.1. Deferred expenses 297 0 297 512 1 914	C.III.4.	Receivables from partners and					
C.III.7 Short-term provided advances 54 010 0 54 010 129 640 47 419 C.III.8. Estimated accrued revenues -8 477 0 -8 477 2 346 0 C.III.9. Other receivables 7 006 0 7 006 7 028 2 309 C.IV. Short-term financial assets 194 486 0 194 486 131 323 70 297 C.IV.1 Cash 701 0 701 990 802 C.IV.2. Bank accounts 193 785 0 193 785 130 333 65 411 D.I. ACCRUALS 1 143 0 1 143 1 080 1 927 D.I.1. Deferred expenses 297 0 297 512 1 914		participants in an association	1 115	0	1 115	1 115	0
C.III.8. Estimated accrued revenues -8 477 0 -8 477 2 346 0 C.III.9. Other receivables 7 006 0 7 006 7 028 2 309 C.IV. Short-term financial assets 194 486 0 194 486 131 323 70 297 C.IV.1 Cash 701 0 701 990 802 C.IV.2. Bank accounts 193 785 0 193 785 130 333 65 411 D.I. ACCRUALS 1 143 0 1 143 1 080 1 927 D.I.1. Deferred expenses 297 0 297 512 1 914	C.III.6.	Due from state – tax receivables	4 608	0	4 608	16 166	18 512
C.III.9. Other receivables 7 006 0 7 006 7 028 2 309 C.IV. Short-term financial assets 194 486 0 194 486 131 323 70 297 C.IV.1 Cash 701 0 701 990 802 C.IV.2. Bank accounts 193 785 0 193 785 130 333 65 411 D.I. ACCRUALS 1 143 0 1 143 1 080 1 927 D.I.1. Deferred expenses 297 0 297 512 1 914	C.III.7	Short-term provided advances	54 010	0	54 010	129 640	47 419
C.IV. Short-term financial assets 194 486 0 194 486 131 323 70 297 C.IV.1 Cash 701 0 701 990 802 C.IV.2. Bank accounts 193 785 0 193 785 130 333 65 411 D.I. ACCRUALS 1 143 0 1 143 1 080 1 927 D.I.1. Deferred expenses 297 0 297 512 1 914	C.III.8.	Estimated accrued revenues	-8 477	0	-8 477	2 346	0
C.IV.1 Cash 701 0 701 990 802 C.IV.2. Bank accounts 193 785 0 193 785 130 333 65 411 D.I. ACCRUALS 1 143 0 1 143 1 080 1 927 D.I.1. Deferred expenses 297 0 297 512 1 914	C.III.9.	Other receivables	7 006	0	7 006	7 028	2 309
C.IV.2. Bank accounts 193 785 0 193 785 130 333 65 411 D.I. ACCRUALS 1 143 0 1 143 1 080 1 927 D.I.1. Deferred expenses 297 0 297 512 1 914	C.IV.	Short-term financial assets	194 486	0	194 486	131 323	70 297
D.I. ACCRUALS 1 143 0 1 143 1 080 1 927 D.I.1. Deferred expenses 297 0 297 512 1 914	C.IV.1	Cash	701	0	701	990	802
D.I.1. Deferred expenses 297 0 297 512 1 914	C.IV.2.	Bank accounts	193 785	0	193 785	130 333	65 411
·	D.I.	ACCRUALS	1 143	0	1 143	1 080	1 927
·	D.I.1.	Deferred expenses	297	0	297	512	1 914
			846	0			

BALANCE SHEET AS AT 31. 12. 2009 - Liabilities

(in thou	sands CZK)	2009	2008	2007
TOTAL	LIABILITIES	816 042	943 327	829 883
Α.	EQUITY	505 360	498 573	483 707
A.I.	Registered capital	5 000	5 000	5 000
A.I.1.	Registered capital	5 000	5 000	5 000
A.II.	Capital funds	7 170	7 170	7 170
A.II.2.	Other capital funds	7 170	7 170	7 170
A.III.	Reserve and other funds created from net profit	500	500	500
A.III.1.	Legal reserve fund	500	500	500
A.III.2.	Statutory and other funds	0	0	0
A.IV.	Profit (loss) of previous years	483 421	470 853	425 717
A.IV.1.	Retained earnings from previous years	483 421	471 036	425 717
A.IV.2.	Accumulated losses from previous years	0	- 183	0
A.V.	Profit (loss)	+ 9 269	+ 15 050	+ 45 320
В.	LIABILITIES	286 966	440 019	341 409
B.I.	Reserves	0	0	0
B.I.1.	Reserves – acc. to special legislative acts	0	0	0
B.I.4	Other reserves	0	0	0
B.II.	Long-term payables	609	1 061	3 079
B.II.9	Other payables	0	4	2
B.II.10.	Due to state- deferred taxes	609	1 057	3 077
B.III.	Short-term payables	286 357	438 958	338 330
B.III.1.	Trade payables	184 464	163 322	163 596
B.III.2.	Payables to controlled and governed enterprises	70	80	86
B.III.4.	Payables to partners and participants in an association	0	0	81
B.III.5.	Payables to employees	2 633	2 318	3 463
B.III.6.	Payables to social security	1 408	1 264	2 082
B.III.7.	Due to state – taxes and subsidies	6 310	6 314	694
B.III.8.	Short-term received advances	91 414	245 345	154 839
B.III.10.	Estimated accrued expenses	1	20 247	12 932
	Other payables	57	68	557
B.IV.	Bank loans	0	0	0
	Long-term bank loans	0	0	0
C.I.	ACCRUALS	23 716	4 735	4 767
C.I.1.	Accrual expenses	4 735	4 735	4 735
C.I.2.	Deferred revenues	18 981	4 7 83 0	32
<u>∪.1.∠.</u>		10 001		

PROFIT AND LOSS ACCOUNT AS AT 31. 12. 2009

(in the	ousands CZK)	2009	2008	2007
I.	Revenues from goods	3 053	22 565	0
A.	Cost of goods sold	2 993	19 320	0
+	Sale margin	60	3 245	0
II.	Production	736 754	805 975	697 444
II.1	Revenues from own products and services	803 255	823 161	584 418
II.2.	Change in inventory of own production and services	-67 697	-17 199	112 341
II.3.	Capitalization	1 196	13	685
B.	Production consumption	660 544	769 905	566 585
B.1.	Consumed material and utilities expense	364 000	454 173	319 714
B.2.	Services	296 544	315 732	246 871
+	Added value	76 270	39 315	130 859
C.	Personnel expense	53 796	52 086	69 977
C.1.	Wages and salaries	39 380	37 954	51 187
C.2.	Remuneration to board members	0	0	0
C.3.	Social security expense	13 176	13 100	17 688
C.4.	Social security expense	1 240	1 032	1 102
+	Taxes and fees	225	438	4 102
E.	Depreciation of intangible and tangible fixed assets	12 734	13 886	13 998
III.	Revenues from disposals of fixed assets and materials	2 765	122 099	1 580
III.1.	Revenues from disposals of fixed assets	1 029	21 174	187
III.2.	Revenues from disposals of materials	1 736	100 925	1 393
F.	Net book value of disposed fixed assets and materials sold	3 461	106 021	1 718
F.1.	Net book value of disposed fixed assets sold	710	5 774	675
F.2.	Sold material	2 751	100 247	1 043
G.	Change in reserves and adjustments in operating area			
	and deferred complex expense	257	-44	-61 356
IV.	Other operating revenues	7 391	4 426	697
Н.	Other operating expense	3 186	1 537	54 519
*	Operating profit (loss)	12 767	-8 084	50 178
M.	Change in reserves and adjustments in financial area	0	0	0
Χ.	Interest received	2 672	4 079	4 610
N.	Interest expense	481	277	0
XI.	Other financial revenues	854 072	1 870 997	497 791
Ο.	Other financial expense	859 227	1 849 848	496 909
*	Profit (loss) from financial operations	-2 964	24 951	5 492
Q.	Income tax on ordinary income	3 279	1 882	16 215
Q.1	due	3 727	3 902	16 215
Q.2.	deferred	-448	-2 020	0
**	Ordinary income	+ 6 524	+ 14 985	+ 39 455
XIII.	Extraordinary revenues	2 746	97	5 865
R.	Extraordinary expense	0	32	1
S.	Income tax on extraordinary income	0	0	0
S.1.	due	0	0	0
S.2.	deferred	0	0	0
*	Extraordinary income	+ 2 745	+ 65	+ 5 865
***	Profit (loss) of current accounting period	+ 9 269	+ 15 050	+ 45 320
****	Profit (loss) before tax	+12 548	+ 16 932	+ 61 535

ANNEX TO FINANCIAL STATEMENT 2009

1. GENERAL DATA

The company is subject to audit in compliance with the Accountancy Act No. 563/91 Coll.

EKOL, spol. s r.o., Brno, ID: 41600983

Brno, Křenová 65, Zip Code 602 00

A legal entity incorporated in the Commercial Register of the Regional Court Brno, section C, file 1070

Persons with more than 20% participation in the registered capital

Prof. Ing. Stanislav Veselý, CSc.	50,9 %
Ing. Gustav Poslušný	44,1 %
The shares of the afore-mentioned persons make up in total	95 %

The shares of the shareholders in the registered capital are fully paid up.

The company was awarded the ISO 9001:2000 certificate No. 154080

The primary scope of business is defined as "construction of machines with mechanical drive, especially construction of power generation equipment", manufacture of steam turbines, supply and erection of power generation systems equipped with cogeneration units.

2. DESCRIPTION OF ORGANIZATIONAL STRUCTURE

The company is managed by:

Prof. Ing. Stanislav Veselý, CSc., General Manager - company executive

Ing. Gustav Poslušný, Finance Manager – company executive

Ing. Jaromír Kříž – company executive

Jan Dolník – company executive

FURTHER STRUCTURING

Technical DepartmentIng. Jan SaňkaGas Turbine DivisionVáclav JaništinSteam Turbine DivisionIng. Jaromír KřížTechnical Service DivisionIng. Bohumil KrškaBoiler DivisionIng. Pavel Fencl

Permanent business premises were established in Slovakia in 1996 EKOL, spol. s r.o., org. složka

Hečkova 2, Martin 036 01,

DIČ: 35676957 Jan Dolník – Manager

Permanent business premises were established in Kazakhstan in 2001 ATYRAU

Ing. Stanislav Parýzek - Manager

Permanent business premises were established in Germany in 2002 SAYD

Ms. Anja Schuster – Manager

ANNEX TO FINANCIAL STATEMENT 2009

3. The company participates in the registered capital in another company with a share of more than 20% Streiček spol. s r.o. Brno. ID 25346245

 Strejček spol. s r.o. Brno, ID 25346245
 100 %

 Equity at 31.12.2009
 4 324 thousand CZK

 Profit in 2009
 - 187 thousand CZK

 Revenues in 2009
 0 thousand CZK

The company runs a designing office business.

TENERGO Brno, a.s. Brno 50 %

Equity in 2009 49 688 thousand CZK
Profit in 2009 9 634 thousand CZK
Revenues in 2009 220 329 thousand CZK

TENERGO has obtained a license to manufacture and distribute heat in Devínská Nová Ves and in Snina.

EKOL GmbH Energiesysteme, Aachen, BRD

70 %

Loss in 2001 7 685 thousand CZK

There were serious disagreements in the management of this German company and it was impossible to assert the influence of the majority partner. The 2001 financial statement was not approved by the general meeting. The 2002 to 2009 financial statements have not yet been submitted by this company. For this serious material reason, the provision of Act No. 563/91 Coll., Section 27 on real asset pricing cannot be fulfilled. In compliance with Art. 5 of this Section, the valuation by real value must be carried out for all subsidiary companies. Since basic documents of EKOL GmbH Berlin are missing, the task cannot be fulfilled.

ETE OOO, St. Petersburg, Russian Federation

33 %

No business yet.

EKOL TURBO, a.s. Brno 51 %

Equity in 2009 1 878 thousand CZK
Profit in 2009 -30 thousand CZK
Revenues in 2009 0 thousand CZK
No business yet.

EKOL Energo s.r.o. Brno 100 %

 Equity in 2009
 159 270 thousand CZK

 Profit in 2009
 27 202 thousand CZK

 Revenues in 2009
 288 532 thousand CZK

EKOL Martin

Equity in 2009 28 191 thousand CZK Profit in 2009 4 539 thousand CZK Revenues in 2009 27 099 thousand CZK

4.Personnel and wages data20082009Average number of employees105119Wages and salaries in thousands CZK44 94053 795

Management 8 7
Wages and salaries in thousands CZK 6 114 4 420

5. Receivables 2008 2009

Total 409 778 thousand CZK 312 497 thousand CZK Out of which trade receivables 205 027 thousand CZK 200 747 thousand CZK

The company pays great attention to receivables after the maturity date. There are four customers in bankruptcy and legal proceedings whose receivables cannot endanger the financial stability of the company. According to the Reserve Act, adjustments amounting to the total sum of 3 079 thousand CZK (as at Dec. 31, 2009).

ANNEX TO FINANCIAL STATEMENT 2009

6.	Payables	2008	2009
	Total	433 036 thousand CZK	286 357 thousand CZK
	Out of which trade receivables	147 138 thousand CZK	184 464 thousand CZK
	Pavables over 180 dave		O thousands C7K

All payables are real.

Payables outside accounting - leasing - amount to 534 thousand CZK

There are no long-term payables except for the deferred tax payables.

7. Ordinary revenues

Total	806 308 thousand CZK
Czech Republic	636 012 thousand CZK
Egypt	97 308 thousand CZK
SLovakia incl. organizational unit	29 072 thousand CZK
Bangkog	25 470 thousand CZK
Kazakhstan	11 040 thousand CZK
Germany	624 thousand CZK
New Zealand	1 860 thousand CZK
<u>Poland</u>	539 thousand CZK
<u>Indie</u>	2 339 thousand CZK
Romania	2 044 thousand CZK

8.	Changes in equity	As at 31. 12. 2008	Changes	As at 31. 12. 2009
	Registered capital	5 000	0	5 000
	Capital funds	7 170	0	7 170
	Reserve fund	500	0	500
	Other funds	0	0	0
	Retained earnings from previous years	471 036	+ 12 385	483 421
	Accumulated losses from previous years			
	 deferred taxes from all previous years 	- 183	0	0
	Current year profit	15 050	- 5 781	9 269
	Total	498 573	9 269	505 360

9. Other information on the company

Research and development

The research and development work at 31.12. 2009 were not activated.

Payables to health insurance companies, social welfare and state budget:

All payables which arose in 2009 were paid within legal deadlines.

The payables as at 31. 12. 2009 were paid before 31. 1. 2010.

Environmental issues and safety at work:

No penalties or sanctions were due in 2009. The illness rate and the accident rate do not deviate from usual average

10. Changes after the date of financial statement

0

CONSOLIDATED FINANCIAL STATEMENTS AS AT 31. 12. 2009

(in tho	usands CZK)	Line No.	Current account period	Previous accounting period
۹.	RECEIVABLES FOR CAPITAL SUBSCRIPTION	001	0	(
3.	LONG-TERM ASSETS	002	324 110	349 577
3.I.	Long-term intangible fixed assets	003	9 823	8 586
	Incorporation expense	004	20	43
2.	Research and development	005	0	(
3.	Software Valuable state	006	7 953	7 050
i.	Valuable rights Goodwill	007 008	931	1 490
). S.	Other intangible fixed assets	009	919	(
7.	Long-term intangible assets under construction	010	0	(
3.	Advance payments for long-term intangible assets	011	0	(
3.II.	Long-term tangible fixed assets	012	311 246	337 950
	Land	013	18 994	18 487
2.	Buildings, halls and structures	014	119 474	116 778
3.	Machinery, equipment, vehicles furniture and fixtures	015	173 635	186 947
١.	Perennial crops	016	0	C
5.	Breeding and draught animals	017	0	(
3.	Other tangible fixed assets	018	20	(
7.	Long-term tangible fixed assets under construction	019	1 780	18 543
3.	Advance payments for tangible fixed assets	020	270	120
9. 3.III .	Difference in valuation to acquired assets	021 022	0 736	736
).III . .	Long-term financial assets Shares and ownership interests in governed and controlled enterprises	022	640	640
2.	Shares and ownership interests in governed and controlled enterprises Shares and ownership interests in enterprises with substantial influence	023	96	96
3.	Other long-term securities and shares	025	0	(
1.	Bank loans – controlling & governing enterprise, substantial influence	026	0	(
5.	Other long-term financial assets	027	0	(
3.	Acquisition of long-term financial assets	028	0	(
7.	Advance payments for long-term financial assets	029	0	(
3.IV.	POSITIVE CONSOLIDATION DIFFERENCE	030	2 305	2 305
3.IV.	(-) NEGATIVE CONSOLIDATION DIFFERENCE	031	0	(
3.V.	SECURITIES AND SHARES IN EQUIVALENCE	032	0	C
J	CURRENT ASSETS	033	646 984	750 984
C.I.	Inventory	034	173 086	300 893
	Materials	035	27 443	40 609
2.	Work-in-progress and semi-finished products	036	144 458	256 504
3.	Finished products	037	0	28
i.	Animals Goods	038	0 1 186	3 751
). S.	Advance payments for inventory	040	0	3 /5
o. O.II.	Long-term receivables	040	0	(
J.II. I.	Trade receivables	042	0	
2.	Receivables – from enterprises with controlling & governing influence	043	0	(
3.	Receivables – from enterprises with substantial influence	044	0	(
1.	Receivables from partners and participants in an association	045	0	(
5.	Long-term advance payments	046	0	(
3.	Estimated accrued revenues	047	0	(
7.	Other receivables	048	0	(
3.	Due from state – deferred taxes	049	0	(
C.III.	Short-term receivables	050	251 176	288 799
	Trade receivables	051	201 094	170 396
	Receivables – from controlling & governing enterprises	052	0	7 094
3.	Receivables – from enterprises with substantial influence	053	0	(
	Receivables from partners and participants in an association	054	1 115	1 115
i.	Social security and health insurance	055	5,000	16.00
). '.	Due from state – tax receivables Short-term advance payments	056 057	5 900 44 262	16 28 ⁴ 84 491
·	Estimated accrued revenues	057	- 8 477	2 346
	Other receivables	059	7 283	7 070
. IV.	Short-term financial assets	060	221 787	161 29
. IV.	Cash	061	2 131	1 656
	Bank accounts	062	219 656	159 636
3.	Short-term securities and shares	063	0	(
ļ.	Short-term financial assets	064	0	(
).l.	Accruals	065	3 760	7 906
1	Deferred expense	066	1 906	5 726

066

067

068

069

1 906

1 854

973 920

0

5 726

1 108 466

0 2 181

Deferred expense

3 Accrued revenues AKTIVA TOTAL (A+B+C+D)

Complex deferred expense

CONSOLIDATED FINANCIAL STATEMENTS AS AT 31. 12. 2009

LIABILITIES

AL BOUTHY 070 075 055 591000 5000 5000 5000 1. Registered capital 071 5000 5000 5000 5000 5000 1. Registered capital 072 5000 5000 5000 5000 5000 5000 5000	(in thou	sands CZK)	Line No.	Current account period	Previous accounting period
A. Registered capatils		·			
1. Pagistered capital 072 500 0 0 0 3. Changes of equity 074 0 0 0 3. Changes of equity 074 0 0 0 1. Sham premium 078 0 0 0 2. Chee capital Ands 077 7.170 7.170 7.170 3. Gains or focuses from resolutation in changes 078 0 0 0 4. Gains or focuses from resolutation in changes 079 0 0 0 4. Gains or focuses from resolutation in changes 079 0 0 0 4. Gains or focuses from resolutation in changes 079 0 0 0 4. Gains or focuses from resolutation in changes 079 0 0 0 4. Gains or focuses from resolutation in changes 092 4 698 0 0 5. Land John State Man John State M					
2. Cover starters 073 9 0 All. Chapted funds 074 9 0 All. Sapte certain 076 9 7 7 2. State certain funds 0.77 7 7 7 7 3. Garns or bessee from resolution of sasets and gayabses 0.79 0 0 0 4. Calification for sease from resolution or changes 0.79 0 0 0 All. Reserve funds, indivisible fund and other funds created from net profit 81 4.098 1.098 All. Reserve funds, indivisible fund and other funds created from net profit 081 4.098 1.098 All. Reserve funds, indivisible fund 082 4.098 1.099 2. Statutory and other funds 083 0 1.099 2. Statutory and other funds 083 0 0 1.785 3. Again funds 0.092 1.09 1.785 3.09 4. Porfit (sease of current period					
All Capital funds		<u> </u>			
All. Oshber formating the preservant of the control				0	0
1. Share premium 076 0. 0 0. 7. 7. 7.10 7.170 3. Garns or bases from revolutation of asserts and polyables 078 0. 0 0. 0 0. 0 0. 0 0. 0 0. 0 0. 0					
Color capital funds		•			
3. Garns or looses from revolutation of assets and payables 078 0 0 0 GANNS ANN I COSSES FROM CONSOLIDATED AS IUSTNETNETS 080 0 0 0 GANNS ANN I COSSES FROM CONSOLIDATED AS IUSTNETNETS 080 0 0 0 ALM. Reserve fund / Indivisible fund 082 4 608 1 0.00 ALV. Post does yet not other funds. 082 4 608 1 0.00 ALV. Post does yet not other funds. 082 4 608 1 0.00 ALV. Post display of control provious years 085 5 14 097 475 550 A.V. Post (soss) of current period 087 9 8824 30 975 A.V. Post (soss) of current period 087 9 8824 30 975 A.V. Post (soss) of current period 087 9 8824 30 975 A.V. Post (soss) of current period 087 9 8824 30 975 A.V. Post (sos) of current period 087 9 8824 30 975 A.V. Post (sos) of current period 081 62<					
4. Games for Losses from revolution in changings 0.76 0 0 AILL Reserve funds, inclinable fund and other funds created from net profit 081 4.688 1.059 AILL Reserve funds, inclinable fund and other funds 082 4.688 1.059 2. Studior yand other funds 083 0 0 AIV. Profit (loss) of previous years 085 514.097 7.7556 2. Accumulated losses from previous years 085 514.097 7.7556 2. Accumulated losses from previous years 085 0 1.03 3. V. Profit (loss) of previous years 085 0 1.03 4.V. Profit (loss) of previous years 085 0 0 1.03 4.V. Profit (loss) of previous years 085 0 0 1.03 A.V. Profit (loss) of previous years 085 0 0 0 3.V. Profit (loss) of previous years 085 0 0 4.V. Collection of the funder 0					
SAINS NNL LCSSES FROM CONSCUIDATED ADJUSTMENTS 981 4 688 1059 1		• • •			
All. Reserve funds, indivisible fund and other funds created from net profit 81 4.088 1.098 2. Statutory and other funds .032 4.098 1.099 2. Statutory and other funds .083 .0 .0 1. Profit (loss) of previous years .085 .514.097 .475.556 2. Accumulated cleases from previous years .086 .0 .0 .133 3. Accumulated cleases from previous years .086 .0 .0 .153 4. Poth (socs) of Current previous years .086 .0 .0 .153 4. Poth (socs) of Current previous years .088 .0 .0 .0 4. V. Poth (socs) of Current previous and only of the second of Current Previous and only of Current		·			
Lings reserve fund / Individible fund					
2. Sinutary, and other funds 084 499 572 475 356 1. Retained earnings from previous years 085 514 097 475 556 2. Accountilated bissess from previous years 085 514 097 475 556 2. Accountilated bissess from previous years 085 5 14 097 475 550 3. N. Profit (loogs) of current previous years 085 0 1193 4.V. Profit (loogs) of current previous years 086 0 0 0 AV.Z. SHARE ON PROFIT (LOSS) IN EQUIVALENCE 088 0 0 0 B.I. Bears on PROFIT (LOSS) IN EQUIVALENCE 089 310 949 11889 0 0 B.I. Reserve from previous and other liabilities 091 62 0 0 0 1. Reserve for income tax 094 0 0 0 0 0 2. Reserve for income tax 095 62 0 0 0 0 0 B.II. Long-term payables 096 8 130 9 771 0 0		•			
AIV. Profit floss) of previous years 084 495 72 475 365 1. Rationate dearmings from previous years 085 514 097 475 565 2. Accountabled losses from previous years 085 0 -133 AV. Profit floss) of current period 087 588 624 30 575 AV. SHARE ON PROFIT (COSS) IN EQUIVALENCE 088 0 0 0.05 AV. CONSOLIDATION RESERVE FUND 089 0 0 0 0 BI. LIABILITIES 090 310 949 118 689 0 0 0 BI. Reserve to C. D. Special legal regulations 092 0 0 0 0 L. Reserve to Cr. Dronor tax 034 0					
1. Retarnet earnings from provious years 085 514 097 475 550 2. Accumulated losses from previous years 096 0 1303 A.V. Profit (loss) of current period 087 58 824 30 575 A.V. CONSOLIDATION RESERVE FUND 089 0 0 0 B. LISHILITIES 090 310 949 518 890 1 62 0 B. Reserves 091 62 0					<u>-</u>
2. Accumulated losses from previous years 086 0 1.133 A.V. Print (loss) of current periods of current periods of the print (LOSS) in EQUIVALENCE 088 0 0 A.V. 2. SHARE ON PROFIT (LOSS) in EQUIVALENCE 088 0 0 A.V. 2. SHARE ON PROFIT (LOSS) in EQUIVALENCE 089 0 0 B.I. IMBUILIES 090 310 949 51889 B.I. Reserves co To special legal regulations 092 0 0 2. Pleasure for pensions and other liabilities 093 0 0 3. Pleasure for pensions and other liabilities 093 0 0 4. Other reserves 095 62 0 5. I. Trade payables 096 8 130 9711 6. Trade payables 096 8 130 9711 7. Playables – from controlling & governing enterprises 098 0 0 8. Playables – from controlling & governing enterprises 098 0 0 9. Playables – from controlling & governing enterprises 098 0 0 1. Conjultaria divince payables 109 <td></td> <td></td> <td></td> <td></td> <td></td>					
AV. Profit (foss) of current period 087 58.824 30.975 AV2. SHABE ON PROFIT (ICSS) IN EQUIVALENCE 088 0 0 0 AVI. CONSOLIDATION RESERVE FUND 089 0 0 0 B. LABILITIES 090 310.949 516.859 I. Reserve sor (or porsions and other liabilities 092 0 0 I. Reserve for prosions and other liabilities 093 0 0 I. Chesivery sear. Or is special legal regulations 092 0 0 I. Reserve for prosions and other liabilities 093 0 0 I. Chesivery for income tax 094 0 0 0 I. Chesivery for income tax 094 0 0 0 I.I. Chesivery for income tax 096 8 130 9.711 I. Trade payables 0 0 0 B.I. Anneared for income f					
AV.2. SHARE ON PROFIT (LOSS) IN EQUIVALENCE 088 0 0 B. LUBILITIES 090 310 949 516 859 B. Reserves 091 62 0 D. Reserves for pensions and other liabilities 092 0 0 2. Reserve for pensions and other liabilities 093 0 0 3. Reserve for pensions and other liabilities 093 0 0 4. Other reserves 095 62 0 B.II. Long-term payables 096 8 130 9 9711 1. Trade payables 098 8 130 9 771 2. Payables—from controlling & governing enterprises 097 0 0 2. Payables—from payables 099 0 0 0 3. Receivables—from partners and participants in an association 100 0 0 0 4. Receivables—from patterns and participants in an association 100 0 0 0 5.					
A.V. CONSCUIDATION RESERVE FUND 089 310 949 516 859 B. LABILITIES 090 310 949 516 859 B. Reserves 091 622 0 1. Reserves acc. To special legal regulations 092 0 0 2. Reserve for pensions and other liabilities 093 0 0 3. Reserve for pensions and other liabilities 093 62 0 4. Other reserves 095 62 0 B.II. Long-term payables 096 8130 9711 1. Trade payables 097 0 0 2. Payables – from corticiling & governing enterprises 098 0 0 3. Receivables – from enterprises with substantial influence 099 0 0 0 3. Receivables – from enterprises and participants in an association 100 0 0 5. Long-term advance payments 101 0 0 6. Enitted bonds					
B.I. LABILITIES 090 310 496 516 859 B.I. Reserves 091 62 0 1. Reserves noz. To special legal regulations 092 0 0 2. Reserve for pensions and other liabilities 093 0 0 3. Reserve for pensions and other liabilities 093 0 0 4. Other reserves 095 622 0 5. Reserve for pensions and other liabilities 098 8130 9711 1. Tride possables 098 8130 9711 1. Tride possables 698 0 0 0 2. Payables – from controlling & governing enterprises 098 0 0 0 3. Receivables from partners and participants in an association 100 0 0 0 4. Receivables from partners and participants in an association 100 0 0 0 5. Long-term advance payables 1012 0 0 <td< td=""><td></td><td>,</td><td></td><td></td><td></td></td<>		,			
B.I. Reserves acc. To special legal regulations 092 0 0 2. Reserve for pensions and other liabilities 093 0 0 3. Reserve for pensions and other liabilities 093 0 0 4. Other reserves 095 62 0 B.II. Long-term payables 096 8 130 9 711 1. Trade payables 096 8 130 9 711 1. Trade payables 096 8 130 9 711 2. Payables – from controlling & governing enterprises 038 0 0 3. Receivables from partners and participants in an association 100 0 0 4. Receivables from partners and participants in an association 100 0 0 5. Entitled bonds 102 0 0 0 6. Emitted bonds 102 0 0 0 7. Draft at long sight 103 0 0 0 8. Estim					
1. Reserves acc. To special legal regulations 092 0 0 2. Reserve for persons and other liabilities 093 0 0 3. Reserve for persons and other liabilities 093 0 0 4. Other reserves 095 62 0 5. Christ reserves 096 8130 9711 1. Trade payables 096 8130 9711 1. Trade payables 097 0 0 2. Payables—from controlling & governing enterprises 098 0 0 3. Receivables—from partners and participants in an association 100 0 0 4. Receivables from partners and participants in an association 100 0 0 5. Long-term advance payments 101 0 0 0 6. Entitled bonds 102 0 0 0 0 7. Drafts at long sight 103 0 0 0 0 <					
2. Reserve for pensions and other liabilities 093 0 0 3. Reserve for income tax 094 0 0 4. Other reserves 095 62 0 B.II. Long-term payables 096 8 130 9 711 1. Trade payables 097 0 0 2. Payables - from controlling & governing enterprises 098 0 0 3. Receivables - from enterprises with substantial influence 099 0 0 4. Receivables from partners and participants in an association 100 0 0 5. Long-term advance payments 101 0 0 0 6. Entitled bonds 102 0 0 0 0 7. Drafts at long sight 103 0 0 0 0 8. Estimated accovated expenses 104 0 0 0 0 9. Other receivables 105 2 4 4					
8. Reserve for income tax 0.04 0. 0. 4. Other reserves 0.95 6.2 0 B.II. Long-term payables 0.96 8.130 9.711 1. Trade payables 0.97 0.0 0 2. Payables – from controlling & governing enterprises 0.98 0.0 0 3. Receivables – from enterprises with substantial influence 0.99 0.0 0 4. Receivables – from enterprises with substantial influence 0.99 0.0 0 5. Long-term advance payments 101 0 0 6. Emitted bonds 102 0 0 7. Drafts at long sight 103 0 0 8. Estimated accrued expenses 104 0 0 9. Other receivables 105 2 4 9. Other receivables 105 2.2 4 9. Other receivables 106 8 129 9 707	1	Reserves acc. To special legal regulations	092	0	
4. Other reserves 095 62 0 B.II. Long-term payables 096 8130 9711 1. Trade payables 097 0 0 2. Payables – from controlling & governing enterprises 098 0 0 3. Receivables – from centreprises with substantial influence 099 0 0 4. Receivables – from enterprises with substantial influence 099 0 0 5. Leng-term advance payments 101 0 0 6. Emitted bonds 102 0 0 7. Drafts at long sight 103 0 0 8. Estimated accrued expenses 104 0 0 9. Other receivables 105 2 4 10. Due to state – deferred taxes 106 8 129 9.707 8. Estimated accrued expenses 107 265 819 4.594 10. Due to state – deferred taxes 106 8 129 9.707	2.	Reserve for pensions and other liabilities	093	0	0
B.II. Long-term payables 096 8 130 9 711 1. Trade payables 097 0 0 2. Payables—Irom controlling & governing enterprises 098 0 0 3. Receivables—From enterprises with substantial influence 009 0 0 4. Receivables—From enterprises with substantial influence 009 0 0 5. Long-term advance payments 101 0 0 6. Emitted bonds 102 0 0 7. Drafts at long sight 103 0 0 8. Estimated accrued expenses 104 0 0 9. Other receivables 105 2 4 10. Due to state—deferred taxes 106 8 129 9.707 B.III. Short-term payables 107 265 819 4.9311 1. Trade payables 107 265 819 4.9311 1. Trade payables 109 0 0 <tr< td=""><td>3.</td><td>Reserve for income tax</td><td>094</td><td>0</td><td>0</td></tr<>	3.	Reserve for income tax	094	0	0
1. Trade payables 097 0 0 2. Payables – from controlling & governing enterprises 098 0 0 3. Receivables – from centrolling & governing enterprises with substantial influence 099 0 0 4. Receivables from partners and participants in an association 100 0 0 5. Long-term advance payments 101 0 0 0 6. Emitted bonds 102 0 0 0 7. Drafts at long sight 103 0 0 0 8. Estimated accrued expenses 104 0 0 0 9. Other receivables 105 2 4 0 10. Due to state – deferred taxes 106 8 129 9 707 81II. Short-term payables 107 265 819 459 311 1. Trade payables – from controlling & governing enterprises 108 156 569 177 648 2. Payables – from controlling & governing enterprises <t< td=""><td>4.</td><td>Other reserves</td><td>095</td><td>62</td><td>0</td></t<>	4.	Other reserves	095	62	0
2. Payables – from controlling & governing enterprises 098 0 0 3. Receivables – from enterprises with substantial influence 099 0 0 4. Receivables from partners and participants in an association 100 0 0 5. Long-term advance payments 101 0 0 6. Entitled bonds 102 0 0 7. Drafts at long sight 103 0 0 8. Estimated accrued expenses 104 0 0 9. Other receivables 105 2 4 10. Due to state – deferred taxes 106 8 129 9 707 B.III. Short-term payables 107 265 819 459 311 1. Trade payables 107 257 <td< td=""><td>B.II.</td><td>Long-term payables</td><td>096</td><td>8 130</td><td>9 711</td></td<>	B.II.	Long-term payables	096	8 130	9 711
8. Receivables – from enterprises with substantial influence 099 0 0 4. Receivables from partners and participants in an association 100 0 0 5. Long-term advance payments 101 0 0 6. Emitted bonds 102 0 0 7. Drafts at long sight 103 0 0 8. Estimated accrued expenses 104 0 0 9. Other receivables 105 2 4 10. Due to state – deferred taxes 106 8 129 9 707 8. Short-term payables 107 265 819 459 311 1. Trade payables 107 265 819 459 311 1. Trade payables 108 156 569 177 648 2. Payables – from controlling & governing enterprises 109 0 0 3. Receivables – from enterprises with substantial influence 110 257 0 4. Receivables – from enterprises with substanti	1.	Trade payables	097	0	0
4. Receivables from partners and participants in an association 100 0 5. Long-term advance payments 101 0 0 6. Emitted bonds 102 0 0 7. Drafts at long sight 103 0 0 8. Estimated accrued expenses 104 0 0 9. Other receivables 105 2 4 10. Due to state – deferred taxes 106 8 129 9 707 B.III. Short-term payables 107 265 819 459 311 1. Trade payables 107 265 819 459 311 2. Payables – from controlling & governing enterprises 109 0 0 3. Receivables – from enterprises with substantial influence 110 257 0 4. Receivables from partners and participants in an association 111 0 0 5. Payables to employees 112 5 139 4 94 6. Payables to employees and patricipants in an associatio	2.	Payables – from controlling & governing enterprises	098	0	0
5. Long-term advance payments 101 0 0 6. Emitted bonds 102 0 0 7. Drafts at long sight 103 0 0 8. Estimated accrued expenses 104 0 0 9. Other receivables 105 2 4 10. Due to state – deferred taxes 106 8 129 9 707 B.III. Short-term payables 107 265 819 459 311 1. Trade payables 108 156 569 177 648 2. Payables – from controlling & governing enterprises 109 0 0 3. Receivables – from enterprises with substantial influence 110 257 0 4. Receivables – from enterprises with substantial influence 110 257 0 4. Receivables – from enterprises with substantial influence 110 257 0 4. Receivables – from enterprises with substantial influence 110 257 0 5. Payable	3.	Receivables – from enterprises with substantial influence	099	0	0
6. Emitted bonds 102 0 0 7. Drafts at long sight 103 0 0 8. Estimated accrued expenses 104 0 0 9. Other receivables 105 2 4 10. Due to state – deferred taxes 106 8 129 9 707 B.III. Short-term payables 107 265 819 459 311 1. Trade payables 108 156 569 177 648 2. Payables – from controlling & governing enterprises 109 0 0 3. Receivables – from enterprises with substantial influence 110 257 0 4. Receivables from partners and participants in an association 111 0 0 5. Payables to employees 112 5 139 4 984 6. Payables to social security 113 2 838 2 845 7. Due to state – taxes and subsidies 114 9 022 9 224 8. Short-term barcea payments received	4.	Receivables from partners and participants in an association	100	0	0
7. Drafts at long sight 103 0 0 8. Estimated accrued expenses 104 0 0 9. Other receivables 105 2 4 10. Due to state – deferred taxes 106 8 129 9 707 B.III. Short-term payables 107 265 819 459 311 1. Trade payables 108 156 569 177 648 2. Payables – from controlling & governing enterprises 109 0 0 0 3. Receivables – from controlling & governing enterprises 109 0 0 0 4. Receivables – from controlling & governing enterprises 109 0 0 0 5. Payables for morphores and participants in an association 111 0 0 0 6. Payables to employees 112 5 139 4 94 4 6. Payables to social security 113 2 838 2 845 7. Due to state – taxes and subsidies 114 9	5.	Long-term advance payments	101	0	0
8. Estimated accrued expenses 104 0 0 9. Other receivables 105 2 4 10. Due to state – deferred taxes 106 8 129 9 707 B.III. Short-term payables 107 265 819 459 311 1. Trade payables 108 156 569 177 648 2. Payables - from controlling & governing enterprises 109 0 0 3. Receivables - from enterprises with substantial influence 110 257 0 4. Receivables - from partners and participants in an association 111 0 0 5. Payables to employees 112 5 139 4 984 6. Payables to social security 113 2 838 2 945 7. Due to state - taxes and subsidies 114 9 022 9 324 8. Short-term advance payments received 115 88 256 239 381 9. Entitled bonds 116 0 0 0 10.	6.	Emitted bonds	102	0	0
9. Other receivables 105 2 4 10. Due to state – deferred taxes 106 8 129 9 707 B.III. Short-term payables 107 265 819 459 311 1. Trade payables 108 156 569 177 648 2. Payables – from controlling & governing enterprises 109 0 0 3. Receivables – from enterprises with substantial influence 110 257 0 4. Receivables – from enterprises with substantial influence 110 257 0 4. Receivables from partners and participants in an association 111 0 0 5. Payables to employees 112 5 139 4 984 6. Payables to social security 113 2 838 2 945 7. Due to state – taxes and subsidies 114 9 022 9 324 8. Short-term advance payments received 115 88 256 239 381 9. Emitted bonds 116 0 0 10.<	7.	Drafts at long sight	103	0	0
10. Due to state – deferred taxes 106 8 129 9 707 B.III. Short-term payables 107 265 819 459 311 1. Trade payables 108 156 569 177 642 2. Payables – from controlling & governing enterprises 109 0 0 3. Receivables – from enterprises with substantial influence 110 257 0 4. Receivables from partners and participants in an association 111 0 0 0 5. Payables to employees 112 5 139 4 984 6. Payables to social security 113 2 838 2 845 7. Due to state – taxes and subsidies 114 9 022 9 324 8. Short-term advance payments received 115 88 256 239 381 9. Emitted bonds 116 0 0 10. Estimated accrued expenses 117 1 541 20 886 11. Other payables 118 2 196 4 246 B.	8.		104	0	0
B.III. Short-term payables 107 265 819 459 311 1. Trade payables 108 156 569 177 648 2. Payables - from controlling & governing enterprises 109 0 0 3. Receivables - from enterprises with substantial influence 110 257 0 4. Receivables from partners and participants in an association 111 0 0 5. Payables to employees 112 5 139 4 984 6. Payables to social security 113 2 838 2 845 7. Due to state - taxes and subsidies 114 9 022 9 324 8. Short-term advance payments received 115 88 256 239 381 9. Emitted bonds 116 0 0 10. Estimated accrued expenses 117 1 541 20 886 11. Other payables 118 2 196 4 246 B.IV. Bank loans 119 88 321 106 1. Long-term bank loan	9.	Other receivables	105	2	4
B.III. Short-term payables 107 265 819 459 311 1. Trade payables 108 156 569 177 648 2. Payables – from controlling & governing enterprises 109 0 0 3. Receivables – from enterprises with substantial influence 110 257 0 4. Receivables from partners and participants in an association 111 0 0 5. Payables to employees 112 5 139 4 984 6. Payables to social security 113 2 838 2 845 7. Due to state – taxes and subsidies 114 9 022 9 324 8. Short-term advance payments received 115 88 256 239 381 9. Emitted bonds 116 0 0 10. Estimated accrued expenses 117 1 541 20 886 11. Other payables 118 2 196 4 246 B.IV. Bank loans 119 88 321 106 915 1. Long-term bank	10.	Due to state – deferred taxes	106	8 129	9 707
1. Trade payables 108 156 569 177 648 2. Payables – from controlling & governing enterprises 109 0 0 3. Receivables – from enterprises with substantial influence 110 257 0 4. Receivables from partners and participants in an association 111 0 0 5. Payables to employees 112 5 139 4 984 6. Payables to social security 113 2 838 2 845 7. Due to state – taxes and subsidies 114 9 022 9 324 8. Short-term advance payments received 115 88 256 239 381 9. Emitted bonds 116 0 0 0 10. Estimated accrued expenses 117 1 541 20 886 11. Other payables 118 2 196 4 246 B.IV. Bank loans 119 88 321 106 915 1. Long-term bank loans 120 80 110 93 014 2. Short-term bank loans 121 8 211 13 901 3.	B.III.		107	265 819	459 311
2. Payables – from controlling & governing enterprises 109 0 0 3. Receivables – from enterprises with substantial influence 110 257 0 4. Receivables from partners and participants in an association 111 0 0 5. Payables to employees 112 5 139 4 984 6. Payables to social security 113 2 838 2 845 7. Due to state – taxes and subsidies 114 9 022 9 324 8. Short-term advance payments received 115 88 256 239 381 9. Emitted bonds 116 0 0 0 10. Estimated accrued expenses 117 1 541 20 880 11. Other payables 118 2 196 4 246 B.IV. Bank loans 119 88 321 106 915 1. Long-term bank loans 120 80 110 93 014 2. Short-term bank loans 121 8 211 13 901 3. Short-term financial assistance 122 0 0 6. </td <td></td> <td></td> <td></td> <td></td> <td></td>					
3. Receivables – from enterprises with substantial influence 110 257 0 4. Receivables from partners and participants in an association 111 0 0 5. Payables to employees 112 5 139 4 984 6. Payables to social security 113 2 838 2 845 7. Due to state – taxes and subsidies 114 9 022 9 324 8. Short-term advance payments received 115 88 256 239 381 9. Emitted bonds 116 0 0 10. Estimated accrued expenses 117 1 541 20 886 11. Other payables 118 2 196 4 246 B.IV. Bank loans 119 88 321 106 915 1. Long-term bank loans 120 80 110 93 014 2. Short-term bank loans 121 8 211 13 90 3. Short-term financial assistance 122 0 0 6 Accruals 123					
4. Receivables from partners and participants in an association 111 0 0 5. Payables to employees 112 5 139 4 984 6. Payables to social security 113 2 838 2 845 7. Due to state – taxes and subsidies 114 9 022 9 324 8. Short-term advance payments received 115 88 256 239 381 9. Emitted bonds 116 0 0 0 10. Estimated accrued expenses 117 1 541 20 886 11. Other payables 118 2 196 4 246 B.IV. Bank loans 119 88 321 106 915 1. Long-term bank loans 120 80 110 93 014 2. Short-term bank loans 121 8 211 13 901 3. Short-term bank loans 121 8 211 13 901 4. Accruals 123 32 585 12 436 1. Accruals 123 32 585 12 436 1. Accruals questions 126 3 739 <td></td> <td></td> <td></td> <td></td> <td></td>					
5. Payables to employees 112 5 139 4 984 6. Payables to social security 113 2 838 2 845 7. Due to state – taxes and subsidies 114 9 022 9 324 8. Short-term advance payments received 115 88 256 239 381 9. Emitted bonds 116 0 0 10. Estimated accrued expenses 117 1 541 20 886 B.IV. Bink loans 118 2 196 4 246 B.IV. Bank loans 119 88 321 106 915 1. Long-term bank loans 120 80 110 93 014 2. Short-term bank loans 121 8 211 13 901 3. Short-term financial assistance 122 0 0 C.I. Accruals 123 32 585 12 436 1. Accruale expense 124 13 195 12 027 2. Deferred revenues 125 19 390 409 D.I. MINORITY EQUITY CAPITAL 126 3 739 934 <					
6. Payables to social security 113 2 838 2 845 7. Due to state – taxes and subsidies 114 9 022 9 324 8. Short-term advance payments received 115 88 256 239 381 9. Emitted bonds 116 0 0 10. Estimated accrued expenses 117 1 541 20 886 11. Other payables 118 2 196 4 246 B.IV. Bank loans 119 88 321 106 915 1. Long-term bank loans 120 80 110 93 014 2. Short-term bank loans 121 8 211 13 901 3. Short-term financial assistance 122 0 0 C.I. Accruals 123 32 585 12 436 1. Accrued expense 124 13 195 12 027 2. Deferred revenues 125 19 390 409 D.I. MINORITY EQUITY CAPITAL 126 3 739 934 D.I. MINORITY REGISTERED CAPITAL 127 1 363 980 <td></td> <td></td> <td></td> <td></td> <td></td>					
7. Due to state – taxes and subsidies 114 9 022 9 324 8. Short-term advance payments received 115 88 256 239 381 9. Emitted bonds 116 0 0 10. Estimated accrued expenses 117 1 541 20 886 11. Other payables 118 2 196 4 246 B.IV. Bank loans 119 88 321 106 915 1. Long-term bank loans 120 80 110 93 014 2. Short-term bank loans 121 8 211 13 901 3. Short-term financial assistance 122 0 0 C.I. Accruals 123 32 585 12 436 1. Accruals 123 32 585 12 406 2. Deferred revenues 125 19 390 409 D. MINORITY EQUITY CAPITAL 126 3 739 934 D.I. MINORITY REGISTERED CAPITAL 127 1 363 980 <					
8. Short-term advance payments received 115 88 256 239 381 9. Emitted bonds 116 0 0 10. Estimated accrued expenses 117 1 541 20 886 11. Other payables 118 2 196 4 246 B.IV. Bank loans 119 88 321 106 915 1. Long-term bank loans 120 80 110 93 014 2. Short-term bank loans 121 8 211 13 901 3. Short-term financial assistance 122 0 0 C.I. Accruals 123 32 585 12 436 1. Accruals accruals 123 32 585 12 027 2. Deferred revenues 124 13 195 12 027 2. Deferred revenues 125 19 390 409 D.I. MINORITY EQUITY CAPITAL 126 3 739 934 D.I. MINORITY REGISTERED CAPITAL 127 1 363 980 D.II. MINORITY RETAINED EARNINGS incl. retained earnings from previous years 129 1 937 -					
9. Emitted bonds 116 0 0 10. Estimated accrued expenses 117 1 541 20 886 11. Other payables 118 2 196 4 246 B.IV. Bank loans 119 88 321 106 915 1. Long-term bank loans 120 80 110 93 014 2. Short-term bank loans 121 8 211 13 901 3. Short-term financial assistance 122 0 0 C.I. Accruals 123 32 585 12 436 1. Accrued expense 124 13 195 12 027 2. Deferred revenues 125 19 390 409 D. MINORITY EQUITY CAPITAL 126 3 739 934 D.I. MINORITY REGISTERED CAPITAL 127 1 363 980 D.II. MINORITY CAPITAL FUNDS 128 0 0 D.III. MINORITY RETAINED EARNINGS incl. retained earnings from previous years129 1 937 -10 D.IV. MINORITY PROFIT (LOSS) - CURRENT ACCOUNTING PERIOD 130 439 <					
10. Estimated accrued expenses 117 1 541 20 886 11. Other payables 118 2 196 4 246 B.IV. Bank loans 119 88 321 106 915 1. Long-term bank loans 120 80 110 93 014 2. Short-term bank loans 121 8 211 13 901 3. Short-term financial assistance 122 0 0 C.I. Accruals 123 32 585 12 436 1. Accrued expense 124 13 195 12 027 2. Deferred revenues 125 19 390 409 D. MINORITY EQUITY CAPITAL 126 3 739 934 D.II. MINORITY REGISTERED CAPITAL 127 1 363 980 D.III. MINORITY CAPITAL FUNDS 128 0 0 D.III. MINORITY RETAINED EARNINGS incl. retained earnings from previous years129 1 937 -10 D.IV. MINORITY PROFIT (LOSS) - CURRENT ACCOUNTING PERIOD 130 439 -36					
11. Other payables 118 2 196 4 246 B.IV. Bank loans 119 88 321 106 915 1. Long-term bank loans 120 80 110 93 014 2. Short-term bank loans 121 8 211 13 901 3. Short-term financial assistance 122 0 0 C.I. Accruals 123 32 585 12 436 1. Accrued expense 124 13 195 12 027 2. Deferred revenues 125 19 390 409 D. MINORITY EQUITY CAPITAL 126 3 739 934 D.I. MINORITY REGISTERED CAPITAL 127 1 363 980 D.II. MINORITY CAPITAL FUNDS 128 0 0 D.III. MINORITY RETAINED EARNINGS incl. retained earnings from previous years129 1 937 -10 D.IV. MINORITY PROFIT (LOSS) - CURRENT ACCOUNTING PERIOD 130 439 -36					
B.IV. Bank loans 119 88 321 106 915 1. Long-term bank loans 120 80 110 93 014 2. Short-term bank loans 121 8 211 13 901 3. Short-term financial assistance 122 0 0 C.I. Accruals 123 32 585 12 436 1. Accrued expense 124 13 195 12 027 2. Deferred revenues 125 19 390 409 D. MINORITY EQUITY CAPITAL 126 3 739 934 D.I. MINORITY REGISTERED CAPITAL 127 1 363 980 D.II. MINORITY CAPITAL FUNDS 128 0 0 D.III. MINORITY RETAINED EARNINGS incl. retained earnings from previous years129 1 937 -10 D.IV. MINORITY PROFIT (LOSS) - CURRENT ACCOUNTING PERIOD 130 439 -36		<u> </u>			
1. Long-term bank loans 120 80 110 93 014 2. Short-term bank loans 121 8 211 13 901 3. Short-term financial assistance 122 0 0 C.I. Accruals 123 32 585 12 436 1. Accrued expense 124 13 195 12 027 2. Deferred revenues 125 19 390 409 D. MINORITY EQUITY CAPITAL 126 3 739 934 D.I. MINORITY REGISTERED CAPITAL 127 1 363 980 D.II. MINORITY CAPITAL FUNDS 128 0 0 D.III. MINORITY RETAINED EARNINGS incl. retained earnings from previous years129 1 937 -10 D.IV. MINORITY PROFIT (LOSS) - CURRENT ACCOUNTING PERIOD 130 439 -36					
2. Short-term bank loans 121 8 211 13 901 3. Short-term financial assistance 122 0 0 C.I. Accruals 123 32 585 12 436 1. Accrued expense 124 13 195 12 027 2. Deferred revenues 125 19 390 409 D. MINORITY EQUITY CAPITAL 126 3 739 934 D.I. MINORITY REGISTERED CAPITAL 127 1 363 980 D.II. MINORITY CAPITAL FUNDS 128 0 0 D.III. MINORITY RETAINED EARNINGS incl. retained earnings from previous years129 1 937 -10 D.IV. MINORITY PROFIT (LOSS) - CURRENT ACCOUNTING PERIOD 130 439 -36					
3. Short-term financial assistance 122 0 0 C.I. Accruals 123 32 585 12 436 1. Accrued expense 124 13 195 12 027 2. Deferred revenues 125 19 390 409 D. MINORITY EQUITY CAPITAL 126 3 739 934 D.I. MINORITY REGISTERED CAPITAL 127 1 363 980 D.II. MINORITY CAPITAL FUNDS 128 0 0 D.III. MINORITY RETAINED EARNINGS incl. retained earnings from previous years129 1 937 -10 D.IV. MINORITY PROFIT (LOSS) - CURRENT ACCOUNTING PERIOD 130 439 -36		•			
C.I. Accruals 123 32 585 12 436 1. Accrued expense 124 13 195 12 027 2. Deferred revenues 125 19 390 409 D. MINORITY EQUITY CAPITAL 126 3 739 934 D.I. MINORITY REGISTERED CAPITAL 127 1 363 980 D.II. MINORITY CAPITAL FUNDS 128 0 0 D.III. MINORITY RETAINED EARNINGS incl. retained earnings from previous years129 1 937 -10 D.IV. MINORITY PROFIT (LOSS) - CURRENT ACCOUNTING PERIOD 130 439 -36					
1. Accrued expense 124 13 195 12 027 2. Deferred revenues 125 19 390 409 D. MINORITY EQUITY CAPITAL 126 3 739 934 D.I. MINORITY REGISTERED CAPITAL 127 1 363 980 D.II. MINORITY CAPITAL FUNDS 128 0 0 D.III. MINORITY RETAINED EARNINGS incl. retained earnings from previous years129 1 937 -10 D.IV. MINORITY PROFIT (LOSS) - CURRENT ACCOUNTING PERIOD 130 439 -36					
2. Deferred revenues 125 19 390 409 D. MINORITY EQUITY CAPITAL 126 3 739 934 D.I. MINORITY REGISTERED CAPITAL 127 1 363 980 D.II. MINORITY CAPITAL FUNDS 128 0 0 D.III. MINORITY RETAINED EARNINGS incl. retained earnings from previous years129 1 937 -10 D.IV. MINORITY PROFIT (LOSS) - CURRENT ACCOUNTING PERIOD 130 439 -36					
D. MINORITY EQUITY CAPITAL 126 3 739 934 D.I. MINORITY REGISTERED CAPITAL 127 1 363 980 D.II. MINORITY CAPITAL FUNDS 128 0 0 D.III. MINORITY RETAINED EARNINGS incl. retained earnings from previous years129 1 937 -10 D.IV. MINORITY PROFIT (LOSS) - CURRENT ACCOUNTING PERIOD 130 439 -36		<u> </u>			
D.I. MINORITY REGISTERED CAPITAL 127 1 363 980 D.II. MINORITY CAPITAL FUNDS 128 0 0 D.III. MINORITY RETAINED EARNINGS incl. retained earnings from previous years129 1 937 -10 D.IV. MINORITY PROFIT (LOSS) - CURRENT ACCOUNTING PERIOD 130 439 -36					
D.II. MINORITY CAPITAL FUNDS 128 0 0 D.III. MINORITY RETAINED EARNINGS incl. retained earnings from previous years129 1 937 -10 D.IV. MINORITY PROFIT (LOSS) – CURRENT ACCOUNTING PERIOD 130 439 -36					
D.III.MINORITY RETAINED EARNINGS incl. retained earnings from previous years1291 937-10D.IV.MINORITY PROFIT (LOSS) – CURRENT ACCOUNTING PERIOD130439-36					
D.IV. MINORITY PROFIT (LOSS) – CURRENT ACCOUNTING PERIOD 130 439 -36	D.II.			0	0
<u> </u>	D.III.	MINORITY RETAINED EARNINGS incl. retained earnings from previous y	years129	1 937	-10
TOTAL LIABILITIES (A+B+C+D) 131 973 920 1 108 466	D.IV.	MINORITY PROFIT (LOSS) – CURRENT ACCOUNTING PERIOD	130		-36
	TOTAL	LIABILITIES (A+B+C+D)	131	973 920	1 108 466

CONSOLIDATED FINANCIAL STATEMENTS AS AT 31. 12. 2009

PROFIT AND LOSS ACCOUNT FOR CONSOLIDATION

	-TEAND LOSS ACCOUNT FOR CONSOLIDATION busands CZK)	Line No.	Current acc. period	Previous acc. period
1	Revenues from goods (+)	01	4 490	12 898
Ä.	Cost of goods sold (-)	02	4 087	10 957
	+ Sale margin	03	403	1 942
II.	Production	04	803 790	1 063 427
1.	Revenues from own products and services (+)	05	880 944	881 299
2.	Change in inventory of own production and services (+,-)	06	-78 386	181 999
3.	Capitalization (+)	07	1 232	129
B.	Production consumption	08	588 985	898 888
1.	Consumed material and utilities expense	09	334 742	608 855
2.	Services	10	254 243	290 032
	+ Added value	11	204 755	166 481
C.	Personnel expense	12	107 386	111 415
1.	Wages and salaries	13	78 728	81 413
2.	Remuneration to board members	14	0	0
3.	Social security expense.	15	26 207	27 950
4.	Social security expense	16	2 452	2 052
D.	Taxes and fees	17	465	661
E.	Depreciation of intangible and tangible fixed assets	18	41 353	35 024
_	DUNTING (DEPRECIATION) FOR CONSOLIDATED OPERATING PROFIT	19	-121	-121
III.	Revenues from disposals of fixed assets and materials	20	1 361	11 983
1.	Revenues from disposals of fixed assets Revenues from disposals of fixed assets	21	1 029	9 463
2.	Revenues from disposals of materials	22	332	2 520
F.	Net book value of disposed fixed assets and materials sold	23	1 888	13 888
	Net book value of disposed fixed assets and materials sold Net book value of disposed fixed assets sold	24	834	11 580
1.				
2.	Sold material	25	1 055	2 308
G.	Change in reserves and adjustments in operating area and deferred complex expense	26	13	-34
IV.	Other operating revenues	27	9 168	8 604
Н.	Other operating expenses	28	4 450	2 309
V.	Transfer of operating revenues	29	0	0
l.	Transfer of operating expense	30	0	0
	ating profit (loss)	31	70 183	23 805
	SOLIDATED OPERATING PROFIT (LOSS)	32	70 062	23 684
VI.	Revenues from sales of securities and shares	33	0	0
J.	Securities and shares sold	34	0	0
	Revenues from long-term financial assets	35	<u> </u>	0
VII.		33	0	
	Revenues from shares in controlled and governed enterprises			
VII.	Revenues from shares in controlled and governed enterprises and accounting entity under substantial influence	36	0	0
VII.	Revenues from shares in controlled and governed enterprises	36 37	0	0
VII.	Revenues from shares in controlled and governed enterprises and accounting entity under substantial influence	36	0	0 0 0
VII. 1. 2.	Revenues from shares in controlled and governed enterprises and accounting entity under substantial influence Revenues from other long-term securities and shares	36 37 38 39	0 0 0	0 0 0 0
VII. 1. 2. 3.	Revenues from shares in controlled and governed enterprises and accounting entity under substantial influence Revenues from other long-term securities and shares Revenues from other long-term financial assets	36 37 38	0 0 0	0 0 0
VII. 1. 2. 3. VIII.	Revenues from shares in controlled and governed enterprises and accounting entity under substantial influence Revenues from other long-term securities and shares Revenues from other long-term financial assets Revenues from short-term financial assets	36 37 38 39	0 0 0	0 0 0 0
VII. 1. 2. 3. VIII. K.	Revenues from shares in controlled and governed enterprises and accounting entity under substantial influence Revenues from other long-term securities and shares Revenues from other long-term financial assets Revenues from short-term financial assets Expense from financial assets	36 37 38 39 40	0 0 0 0	0 0 0 0
VII. 1. 2. 3. VIII. K.	Revenues from shares in controlled and governed enterprises and accounting entity under substantial influence Revenues from other long-term securities and shares Revenues from other long-term financial assets Revenues from short-term financial assets Expense from financial assets Revenues from revaluation of securities and derivatives	36 37 38 39 40 41	0 0 0 0 0	0 0 0 0 0
VII. 1. 2. 3. VIII. K. IX. L.	Revenues from shares in controlled and governed enterprises and accounting entity under substantial influence Revenues from other long-term securities and shares Revenues from other long-term financial assets Revenues from short-term financial assets Expense from financial assets Revenues from revaluation of securities and derivatives Expense for revaluation of securities and derivatives	36 37 38 39 40 41	0 0 0 0 0 0	0 0 0 0 0 0
VII. 1. 2. 3. VIII. K. IX. L. M.	Revenues from shares in controlled and governed enterprises and accounting entity under substantial influence Revenues from other long-term securities and shares Revenues from other long-term financial assets Revenues from short-term financial assets Expense from financial assets Revenues from revaluation of securities and derivatives Expense for revaluation of securities and derivatives Change in reserves and adjustments in financial area	36 37 38 39 40 41 42 43	0 0 0 0 0 0 0	0 0 0 0 0 0 0
VII. 1. 2. 3. VIII. K. IX. L. M. X.	Revenues from shares in controlled and governed enterprises and accounting entity under substantial influence Revenues from other long-term securities and shares Revenues from other long-term financial assets Revenues from short-term financial assets Expense from financial assets Revenues from revaluation of securities and derivatives Expense for revaluation of securities and derivatives Change in reserves and adjustments in financial area Interest received	36 37 38 39 40 41 42 43	0 0 0 0 0 0 0 0 0	0 0 0 0 0 0 0 0 0 2 2 256
VII. 1. 2. 3. VIII. K. IX. L. M. X. N.	Revenues from shares in controlled and governed enterprises and accounting entity under substantial influence Revenues from other long-term securities and shares Revenues from other long-term financial assets Revenues from short-term financial assets Expense from financial assets Expense from revaluation of securities and derivatives Expense for revaluation of securities and derivatives Change in reserves and adjustments in financial area Interest received Interest expense	36 37 38 39 40 41 42 43 44	0 0 0 0 0 0 0 0 0 0 1 082 5 196	0 0 0 0 0 0 0 0 0 2 256 5 836
VII. 1. 2. 3. VIII. K. IX. L. M. X. N. XI. O.	Revenues from shares in controlled and governed enterprises and accounting entity under substantial influence Revenues from other long-term securities and shares Revenues from other long-term financial assets Revenues from short-term financial assets Expense from financial assets Expense from revaluation of securities and derivatives Expense for revaluation of securities and derivatives Change in reserves and adjustments in financial area Interest received Interest expense Other financial revenues	36 37 38 39 40 41 42 43 44 45	0 0 0 0 0 0 0 0 1 082 5 196 855 475	0 0 0 0 0 0 0 0 2 256 5 836 1 873 998 1 856 647
VII. 1. 2. 3. VIII. K. IX. L. M. X. N. XI.	Revenues from shares in controlled and governed enterprises and accounting entity under substantial influence Revenues from other long-term securities and shares Revenues from other long-term financial assets Revenues from short-term financial assets Expense from financial assets Expense from revaluation of securities and derivatives Expense for revaluation of securities and derivatives Change in reserves and adjustments in financial area Interest received Interest expense Other financial revenues Other financial revenues Transfer of financial revenues	36 37 38 39 40 41 42 43 44 45 46 47	0 0 0 0 0 0 0 0 1 082 5 196 855 475 860 413	0 0 0 0 0 0 0 0 2 256 5 836 1 873 998
VII. 1. 2. 3. VIII. K. IX. L. M. X. N. XI. O. XII. P.	Revenues from shares in controlled and governed enterprises and accounting entity under substantial influence Revenues from other long-term securities and shares Revenues from other long-term financial assets Revenues from short-term financial assets Expense from financial assets Expense from financial assets Revenues from revaluation of securities and derivatives Expense for revaluation of securities and derivatives Change in reserves and adjustments in financial area Interest received Interest expense Other financial revenues Other financial expense Transfer of financial revenues Transfer of financial expense	36 37 38 39 40 41 42 43 44 45 46 47	0 0 0 0 0 0 0 0 1 082 5 196 855 475 860 413	0 0 0 0 0 0 0 0 0 2 256 5 836 1 873 998 1 856 647 0
VII. 1. 2. 3. VIII. K. IX. L. M. X. N. XI. O. XII. P. Profit	Revenues from shares in controlled and governed enterprises and accounting entity under substantial influence Revenues from other long-term securities and shares Revenues from other long-term financial assets Revenues from short-term financial assets Revenues from financial assets Revenues from revaluation of securities and derivatives Expense for revaluation of securities and derivatives Change in reserves and adjustments in financial area Interest received Interest expense Other financial revenues Other financial revenues Transfer of financial revenues Transfer of financial operations	36 37 38 39 40 41 42 43 44 45 46 47 48 49	0 0 0 0 0 0 0 0 0 1 082 5 196 855 475 860 413 0 0	0 0 0 0 0 0 0 0 2 2 56 5 836 1 873 998 1 856 647
VII. 1. 2. 3. VIII. K. IX. L. M. X. N. XI. O. XII. P. Profit	Revenues from shares in controlled and governed enterprises and accounting entity under substantial influence Revenues from other long-term securities and shares Revenues from other long-term financial assets Revenues from short-term financial assets Revenues from financial assets Revenues from revaluation of securities and derivatives Expense for revaluation of securities and derivatives Change in reserves and adjustments in financial area Interest received Interest expense Other financial revenues Other financial revenues Transfer of financial revenues Transfer of financial expense (loss) from financial operations SOLIDATED PROFIT (LOSS) FROM FINANCIAL OPERATIONS	36 37 38 39 40 41 42 43 44 45 46 47 48 49 50 51	0 0 0 0 0 0 0 0 0 1 082 5 196 855 475 860 413 0 0 9 052	0 0 0 0 0 0 0 0 0 2 2 56 5 8 36 1 8 73 998 1 8 56 647 0 0
VII. 1. 2. 3. VIII. K. IX. L. M. X. N. XII. O. XII. P. Profit	Revenues from shares in controlled and governed enterprises and accounting entity under substantial influence Revenues from other long-term securities and shares Revenues from other long-term financial assets Revenues from short-term financial assets Revenues from financial assets Revenues from revaluation of securities and derivatives Expense for revaluation of securities and derivatives Change in reserves and adjustments in financial area Interest received Interest expense Other financial revenues Other financial revenues Transfer of financial revenues Transfer of financial expense (loss) from financial operations SOLIDATED PROFIT (LOSS) FROM FINANCIAL OPERATIONS Income tax on ordinary income	36 37 38 39 40 41 42 43 44 45 46 47 48 49 50 51	0 0 0 0 0 0 0 0 0 1 082 5 196 855 475 860 413 0 0 9 052 9 052 4 057	0 0 0 0 0 0 0 0 0 2 2 56 5 8 36 1 873 998 1 856 647 0 0 13 771 13 771
VII. 1. 2. 3. VIII. K. IX. L. M. X. N. XII. P. Profitt CON Q. 1.	Revenues from shares in controlled and governed enterprises and accounting entity under substantial influence Revenues from other long-term securities and shares Revenues from other long-term financial assets Revenues from short-term financial assets Expense from financial assets Expense from revaluation of securities and derivatives Expense for revaluation of securities and derivatives Change in reserves and adjustments in financial area Interest received Interest expense Other financial revenues Other financial expense Transfer of financial revenues Transfer of financial operations SOLIDATED PROFIT (LOSS) FROM FINANCIAL OPERATIONS Income tax on ordinary income due	36 37 38 39 40 41 42 43 44 45 46 47 48 49 50 51 52 53	0 0 0 0 0 0 0 0 0 1 082 5 196 855 475 860 413 0 0 9 052 9 052 9 052 4 057 5 796	0 0 0 0 0 0 0 0 0 2 2 56 5 836 1 873 998 1 856 647 0 0 13 771 13 771 7 947 4 788
VII. 1. 2. 3. VIII. K. IX. L. M. XI. O. XII. P. Profitt COO Q. 1. 2.	Revenues from shares in controlled and governed enterprises and accounting entity under substantial influence Revenues from other long-term securities and shares Revenues from other long-term financial assets Revenues from short-term financial assets Expense from financial assets Expense from revaluation of securities and derivatives Expense for revaluation of securities and derivatives Change in reserves and adjustments in financial area Interest received Interest expense Other financial revenues Other financial expense Transfer of financial revenues Transfer of financial expense (loss) from financial operations SOLIDATED PROFIT (LOSS) FROM FINANCIAL OPERATIONS Income tax on ordinary income due deferred	36 37 38 39 40 41 42 43 44 45 46 47 48 49 50 51 52 53 54	0 0 0 0 0 0 0 0 0 0 1 082 5 196 855 475 860 413 0 0 9 052 9 052 4 057 5 796 -1 739	0 0 0 0 0 0 0 0 0 2 2 56 5 836 1 873 998 1 856 647 0 0 13 771 13 771 7 947 4 788 3 159
VIII. 1. 2. 3. VIIII. K. K. K. K. K. X. N. XII. O. XIII. P. Profit CON Q. 1. 2. Ordini	Revenues from shares in controlled and governed enterprises and accounting entity under substantial influence Revenues from other long-term securities and shares Revenues from other long-term financial assets Revenues from short-term financial assets Expense from financial assets Expense from revaluation of securities and derivatives Expense for revaluation of securities and derivatives Change in reserves and adjustments in financial area Interest received Interest expense Other financial revenues Other financial revenues Transfer of financial revenues Transfer of financial expense (loss) from financial expense (loss) from financial operations SOLIDATED PROFIT (LOSS) FROM FINANCIAL OPERATIONS Income tax on ordinary income due deferred ary income	36 37 38 39 40 41 42 43 44 45 46 47 48 49 50 51 52 53 54 55	0 0 0 0 0 0 0 0 0 0 1 082 5 196 855 475 860 413 0 0 9 052 9 052 4 057 5 796 -1 739 57 074	0 0 0 0 0 0 0 0 0 2 2 56 5 836 1 873 998 1 856 647 0 0 13 771 13 771 7 947 4 788 3 159 29 629
VII. 1. 2. 3. VIII. K. IX. L. M. X. N. VIII. Profit CON Q. Ordir CON	Revenues from shares in controlled and governed enterprises and accounting entity under substantial influence Revenues from other long-term securities and shares Revenues from other long-term financial assets Revenues from short-term financial assets Expense from financial assets Revenues from revaluation of securities and derivatives Expense for revaluation of securities and derivatives Change in reserves and adjustments in financial area Interest received Interest expense Other financial revenues Other financial expense Transfer of financial revenues Transfer of financial expense (loss) from financial operations SOLIDATED PROFIT (LOSS) FROM FINANCIAL OPERATIONS Income tax on ordinary income due deferred ary income SOLIDATED ORDINARY INCOME	36 37 38 39 40 41 42 43 44 45 46 47 48 49 50 51 52 53 54 55	0 0 0 0 0 0 0 0 0 1 082 5 196 855 475 860 413 0 0 9 052 9 052 4 057 5 796 -1 739 57 074 56 953	0 0 0 0 0 0 0 0 0 0 2 2 5 6 5 8 3 6 1 8 7 3 9 9 8 1 8 5 6 6 4 7 0 0 0 13 7 7 1 13 7 7 1 7 9 4 7 7 9 4 7 8 3 1 5 9 2 9 6 2 9 2 9 5 0 8
VII. 2. 3. VIII. K. K. K. M. X. N. VIII. Profit CON Q. 1. 2. Ordir CON XIII.	Revenues from shares in controlled and governed enterprises and accounting entity under substantial influence Revenues from other long-term securities and shares Revenues from other long-term financial assets Revenues from short-term financial assets Revenues from financial assets Revenues from revaluation of securities and derivatives Expense for revaluation of securities and derivatives Change in reserves and adjustments in financial area Interest received Interest expense Other financial revenues Other financial revenues Transfer of financial revenues Transfer of financial expense (loss) from financial operations SOLIDATED PROFIT (LOSS) FROM FINANCIAL OPERATIONS Income tax on ordinary income due deferred ary income SOLIDATED ORDINARY INCOME Extraordinary revenues	36 37 38 39 40 41 42 43 44 45 46 47 48 49 50 51 52 53 54 55 56 57	0 0 0 0 0 0 0 0 0 0 1 082 5 196 855 475 860 413 0 0 9 052 9 052 9 052 4 057 5 796 -1 739 57 074 56 953 2 849	0 0 0 0 0 0 0 0 0 2 2 556 5 8 36 1 8 73 9 98 1 8 56 647 0 0 13 771 13 771 7 947 4 788 3 159 29 629 29 508 1 063
VII. 1. 2. 3. VIII. K. IX. L. M. X. N. XI. Profitt CON Q. 1. 2. Ordir CON XIII. R.	Revenues from shares in controlled and governed enterprises and accounting entity under substantial influence Revenues from other long-term securities and shares Revenues from other long-term financial assets Revenues from short-term financial assets Revenues from financial assets Revenues from financial assets Revenues from revaluation of securities and derivatives Expense for revaluation of securities and derivatives Change in reserves and adjustments in financial area Interest received Interest expense Other financial revenues Other financial revenues Transfer of financial revenues Transfer of financial expense (loss) from financial operations SOLIDATED PROFIT (LOSS) FROM FINANCIAL OPERATIONS Income tax on ordinary income due deferred ary income SOLIDATED ORDINARY INCOME Extraordinary revenues Extraordinary expense	36 37 38 39 40 41 42 43 44 45 46 47 48 49 50 51 52 53 54 55 56 57 58	0 0 0 0 0 0 0 0 0 0 1 082 5 196 855 475 860 413 0 0 0 9 052 9 052 4 057 5 796 -1 739 57 074 56 953 2 849 538	0 0 0 0 0 0 0 0 0 0 2 2 56 5 8 36 1 8 73 998 1 8 56 647 0 0 13 771 13 771 7 947 4 788 3 1 59 29 629 29 508 1 063
VII. 1. 2. 3. VIII. K. IX. L. M. X. N. XI. Profitt CON Q. 1. 2. Ordir CON XIII. R. S.	Revenues from shares in controlled and governed enterprises and accounting entity under substantial influence Revenues from other long-term securities and shares Revenues from other long-term financial assets Revenues from short-term financial assets Revenues from financial assets Revenues from revaluation of securities and derivatives Expense for revaluation of securities and derivatives Change in reserves and adjustments in financial area Interest received Interest expense Other financial revenues Other financial revenues Transfer of financial revenues Transfer of financial expense (loss) from financial operations SOLIDATED PROFIT (LOSS) FROM FINANCIAL OPERATIONS Income tax on ordinary income due deferred dary income SOLIDATED ORDINARY INCOME Extraordinary revenues Extraordinary revenues Extraordinary expense Income tax on extraordinary income	36 37 38 39 40 41 42 43 44 45 46 47 48 49 50 51 52 53 54 55 56 57 58 59	0 0 0 0 0 0 0 0 0 0 1 082 5 196 855 475 860 413 0 0 0 9 052 9 052 9 052 4 057 5 796 -1 739 57 074 56 953 2 849 538	0 0 0 0 0 0 0 0 0 0 2 2 56 5 8 36 1 873 998 1 856 647 0 0 13 771 13 771 7 947 4 788 3 159 29 629 29 508 1 063 3 2
VII. 1. 2. 3. VIII. K. IX. L. M. X. N. XII. Profitt CON Q. 1. 2. Ordirr CON R. 8.	Revenues from shares in controlled and governed enterprises and accounting entity under substantial influence Revenues from other long-term securities and shares Revenues from other long-term financial assets Revenues from short-term financial assets Expense from financial assets Expense from revaluation of securities and derivatives Expense for revaluation of securities and derivatives Change in reserves and adjustments in financial area Interest received Interest expense Other financial revenues Other financial revenues Transfer of financial expense Transfer of financial expense (loss) from financial operations SOLIDATED PROFIT (LOSS) FROM FINANCIAL OPERATIONS Income tax on ordinary income due deferred ary income SOLIDATED ORDINARY INCOME Extraordinary revenues Extraordinary revenues Extraordinary revenues Income tax on extraordinary income due due due due due due due due due deferred due due due due due due due due due d	36 37 38 39 40 41 42 43 44 45 46 47 48 49 50 51 52 53 54 55 56 57 58 59 60	0 0 0 0 0 0 0 0 0 1 082 5 196 855 475 860 413 0 0 0 9 052 9 052 4 057 5 796 -1 739 57 074 56 953 2 849 538 0	0 0 0 0 0 0 0 0 0 0 2 2 56 5 8 36 1 873 998 1 856 647 0 0 13 771 13 771 7 947 4 788 3 159 29 629 29 508 1 063 32 0
VII. 1. 2. 3. VIII. K. IX. L. M. XI. O. 2. CON Q. 1. 2. Ordir CON XIII. R. R. S. 1. 2.	Revenues from shares in controlled and governed enterprises and accounting entity under substantial influence Revenues from other long-term securities and shares Revenues from other long-term financial assets Revenues from short-term financial assets Expense from financial assets Expense from revaluation of securities and derivatives Expense for revaluation of securities and derivatives Change in reserves and adjustments in financial area Interest received Interest expense Other financial revenues Other financial expense Transfer of financial expense (loss) from financial operations SOLIDATED PROFIT (LOSS) FROM FINANCIAL OPERATIONS Income tax on ordinary income due deferred expense Extraordinary revenues Extraordinary revenues Extraordinary revenues Extraordinary revenues Extraordinary expense Income tax on extraordinary income due deferred	36 37 38 39 40 41 42 43 44 45 46 47 48 49 50 51 52 53 54 55 56 57 58 59 60 61	0 0 0 0 0 0 0 0 0 0 1 082 5 196 855 475 860 413 0 0 9 052 9 052 9 052 4 057 5 796 -1 739 57 074 56 953 2 849 538 0	0 0 0 0 0 0 0 0 0 0 2 2 56 5 836 1 873 998 1 856 647 0 0 0 13 771 13 771 7 947 4 788 3 159 29 629 29 508 1 063 32 0
VII. 2. 3. VIII. K. IX. L. M. X. N. XII. O. XIII. P. Profit CON Q. 1. 2. Ordir CON XIIII. R. S. 1. 2. Extra	Revenues from shares in controlled and governed enterprises and accounting entity under substantial influence Revenues from other long-term securities and shares Revenues from other long-term financial assets Revenues from short-term financial assets Expense from financial assets Expense from revaluation of securities and derivatives Expense for revaluation of securities and derivatives Change in reserves and adjustments in financial area Interest received Interest expense Other financial revenues Other financial revenues Transfer of financial revenues Transfer of financial operations SOLIDATED PROFIT (LOSS) FROM FINANCIAL OPERATIONS Income tax on ordinary income due deferred any income SOLIDATED ORDINARY INCOME Extraordinary revenues Extraordinary expense Income tax on extraordinary income due deferred deferred deferred ordinary income	36 37 38 39 40 41 42 43 44 45 46 47 48 49 50 51 52 53 54 55 56 57 58 59 60 61 62	0 0 0 0 0 0 0 0 0 0 1 082 5 196 855 475 860 413 0 0 9 052 9 052 9 052 4 057 5 796 -1 739 57 074 56 953 2 849 538 0 0	0 0 0 0 0 0 0 0 0 0 2 2 56 5 836 1 873 998 1 856 647 0 0 13 771 7 947 4 788 3 159 29 629 29 508 1 063 32 0 0
VII. 1. 2. 3. VIII. K. IX. L. M. X. N. VIII. Profit CON Q. 1. 2. Ordir CON XIII. R. S. 1. 1. 2. Extra CON	Revenues from shares in controlled and governed enterprises and accounting entity under substantial influence Revenues from other long-term securities and shares Revenues from other long-term financial assets Revenues from short-term financial assets Expense from financial assets Revenues from revaluation of securities and derivatives Expense for revaluation of securities and derivatives Change in reserves and adjustments in financial area Interest received Interest expense Other financial revenues Other financial revenues Transfer of financial revenues Transfer of financial expense (loss) from financial operations SOLIDATED PROFIT (LOSS) FROM FINANCIAL OPERATIONS Income tax on ordinary income due deferred ary income SOLIDATED ORDINARY INCOME Extraordinary revenues Extraordinary expense Income tax on extraordinary income due deferred deferred deferred ordinary income SOLIDATED EXTRAORDINARY INCOME	36 37 38 39 40 41 42 43 44 45 46 47 48 49 50 51 52 53 54 55 56 57 58 59 60 61 62 63	0 0 0 0 0 0 0 0 0 1 082 5 196 855 475 860 413 0 0 9 052 9 052 9 052 4 057 5 796 -1 739 57 074 56 953 2 849 538 0 0	0 0 0 0 0 0 0 0 0 0 2 2 556 5 836 1 873 998 1 856 647 0 0 13 771 13 771 7 947 4 788 3 159 29 629 29 508 1 063 32 0 0
VII. 2. 3. VIII. K. K. K. L. M. X. N. O. XII. P. Profit CON Q. 1. 2. Ordir CON XIII. R. S. 1. 2. Extra CON T.	Revenues from shares in controlled and governed enterprises and accounting entity under substantial influence Revenues from other long-term securities and shares Revenues from other long-term financial assets Revenues from short-term financial assets Revenues from financial assets Revenues from financial assets Revenues from revaluation of securities and derivatives Expense for revaluation of securities and derivatives Change in reserves and adjustments in financial area Interest received Interest expense Other financial revenues Other financial revenues Transfer of financial revenues Transfer of financial expense (loss) from financial operations SOLIDATED PROFIT (LOSS) FROM FINANCIAL OPERATIONS Income tax on ordinary income due deferred ary income SOLIDATED ORDINARY INCOME Extraordinary revenues Extraordinary expense Income tax on extraordinary income due deferred ordinary income SOLIDATED EXTRAORDINARY INCOME Transfer of profit or loss to partners	36 37 38 39 40 41 42 43 44 45 46 47 48 49 50 51 52 53 54 55 56 57 58 59 60 61 62 63 64	0 0 0 0 0 0 0 0 0 0 1 082 5 196 855 475 860 413 0 0 0 9 052 9 052 4 057 5 796 -1 739 57 074 56 953 2 849 538 0 0	0 0 0 0 0 0 0 0 0 0 2 2 56 5 8 36 1 8 73 998 1 8 56 647 0 0 0 13 771 13 771 7 947 4 788 3 159 29 629 29 508 1 063 32 0 0
VII. 1. 2. 3. VIII. K. IX. L. M. X. N. XI. Profitt CON Q. 1. 2. Ordir CON XIII. R. S. 1. 2. Extra T. Profitt	Revenues from shares in controlled and governed enterprises and accounting entity under substantial influence Revenues from other long-term securities and shares Revenues from other long-term financial assets Revenues from other long-term financial assets Expense from financial assets Revenues from revaluation of securities and derivatives Expense for revaluation of securities and derivatives Expense for revaluation of securities and derivatives Change in reserves and adjustments in financial area Interest received Interest expense Other financial revenues Other financial revenues Transfer of financial expense (loss) from financial operations SOLIDATED PROFIT (LOSS) FROM FINANCIAL OPERATIONS Income tax on ordinary income due deferred ary income SOLIDATED ORDINARY INCOME Extraordinary revenues Extraordinary expense Income tax on extraordinary income due deferred ordinary income SOLIDATED EXTRAORDINARY INCOME Transfer of profit or loss to partners (loss) of current accounting period	36 37 38 39 40 41 42 43 44 45 46 47 48 49 50 51 52 53 54 55 56 57 58 59 60 61 62 63 64 65	0 0 0 0 0 0 0 0 0 1 082 5 196 855 475 860 413 0 0 0 9 052 9 052 4 057 5 796 -1 739 57 074 56 953 2 849 538 0 0	0 0 0 0 0 0 0 0 0 0 2 2 56 5 8 36 1 8 73 998 1 8 56 647 0 0 13 771 13 771 7 947 4 788 3 1 59 29 629 29 508 1 063 32 0 0
VII. 1. 2. 3. VIII. K. IX. L. M. X. N. XI. Profitt CON Q. 1. 2. Ordir CON XIII. R. S. 1. 2. Extra T. Profitt	Revenues from shares in controlled and governed enterprises and accounting entity under substantial influence Revenues from other long-term securities and shares Revenues from other long-term financial assets Revenues from short-term financial assets Expense from financial assets Revenues from revaluation of securities and derivatives Expense for revaluation of securities and derivatives Change in reserves and adjustments in financial area Interest received Interest expense Other financial revenues Other financial expense Transfer of financial revenues Transfer of financial operations SOLIDATED PROFIT (LOSS) FROM FINANCIAL OPERATIONS Income tax on ordinary income due deferred ary income SOLIDATED ORDINARY INCOME Extraordinary expense Income tax on extraordinary income due deferred ordinary income SOLIDATED EXTRAORDINARY INCOME Transfer of profit or loss to partners (loss) of current accounting period SOLIDATED PROFIT (LOSS) FOR ACCOUNTING PERIOD WITHOUT EQUIVALENCE RATIO	36 37 38 39 40 41 42 43 44 45 46 47 48 49 50 51 52 53 54 55 56 57 58 59 60 61 62 63 64 65 66	0 0 0 0 0 0 0 0 0 1 082 5 196 855 475 860 413 0 0 9 052 9 052 4 057 5 796 -1 739 57 074 56 953 2 849 538 0 0	0 0 0 0 0 0 0 0 0 0 0 2 2 56 5 836 1 873 998 1 856 647 0 0 13 771 13 771 7 947 4 788 3 3 159 29 629 29 508 1 1 063 3 2 0 0 0 1 3 7 1 1 1 1 1 1 1 1 1 1 1 1 1 1 1 1 1
VII. 1. 2. 3. VIII. K. IX. L. M. X. N. XI. Profitt CON Q. 1. 2. Ordir CON XIII. R. S. 1. 2. Extra T. Profitt	Revenues from shares in controlled and governed enterprises and accounting entity under substantial influence Revenues from other long-term securities and shares Revenues from other long-term financial assets Revenues from short-term financial assets Expense from financial assets Expense from revaluation of securities and derivatives Expense for revaluation of securities and derivatives Change in reserves and adjustments in financial area Interest received Interest expense Other financial revenues Other financial revenues Transfer of financial expense (loss) from financial expense (loss) from financial operations SOLIDATED PROFIT (LOSS) FROM FINANCIAL OPERATIONS Income tax on ordinary income due deferred ary income SOLIDATED ORDINARY INCOME Extraordinary expense Income tax on extraordinary income due deferred ordinary income SOLIDATED EXTRAORDINARY INCOME Transfer of profit or loss to partners (loss) of current accounting period SOLIDATED PROFIT (LOSS) FOR ACCOUNTING PERIOD WITHOUT EQUIVALENCE RATIO out of which: profit (loss) of current accounting period without minority shares	36 37 38 39 40 41 42 43 44 45 46 47 48 49 50 51 52 53 54 55 56 57 58 59 60 61 62 63 64 65 66 67	0 0 0 0 0 0 0 0 0 1 082 5 196 855 475 860 413 0 0 0 9 052 9 052 9 052 4 057 5 796 -1 739 57 074 56 953 2 849 538 0 0	0 0 0 0 0 0 0 0 0 0 0 2 2 56 5 836 1 873 998 1 856 647 0 0 13 771 13 771 7 947 4 788 3 159 29 629 29 508 1 1063 3 2 0 0 0 0 1 3 771 1 1 1 1 1 1 1 1 1 1 1 1 1 1 1 1 1 1
VII. 1. 2. 3. VIII. K. IX. L. M. X. N. XII. Profit CON Q. 1. 2. Ordin CON T. Extra CON T. Profit	Revenues from shares in controlled and governed enterprises and accounting entity under substantial influence Revenues from other long-term securities and shares Revenues from other long-term financial assets Revenues from short-term financial assets Expense from financial assets Revenues from revaluation of securities and derivatives Expense for revaluation of securities and derivatives Change in reserves and adjustments in financial area Interest received Interest received Interest received Interest renable Other financial revenues Other financial revenues Transfer of financial revenues Transfer of financial expense (loss) from financial operations SOLIDATED PROFIT (LOSS) FROM FINANCIAL OPERATIONS Income tax on ordinary income due deferred any income SOLIDATED ORDINARY INCOME Extraordinary revenues Extraordinary revenues Extraordinary revenues Extraordinary expense Income tax on extraordinary income due deferred ordinary income SOLIDATED EXTRAORDINARY INCOME Transfer of profit or loss to partners (loss) of current accounting period without minority shares minority profit (loss) of current accounting period	36 37 38 39 40 41 42 43 44 45 46 47 48 49 50 51 52 53 54 55 56 57 58 59 60 61 62 63 64 65 66 67 68	0 0 0 0 0 0 0 0 0 1 082 5 196 855 475 860 413 0 0 0 9 052 9 052 4 057 5 796 -1 739 57 074 56 953 2 849 538 0 0	0 0 0 0 0 0 0 0 0 0 0 2 2 56 5 836 1 873 998 1 856 647 0 0 13 771 13 771 7 947 4 788 3 159 29 629 29 508 1 063 3 2 0 0 0 0 1 3 771 1 1 1 1 1 1 1 1 1 1 1 1 1 1 1 1 1 1
VII. 1. 2. 3. VIII. K. IX. L. M. X. N. XII. O. XIII. P. Profit CON XIIII. R. S. 1. 2. Extra CON T. Profit CON SHAF	Revenues from shares in controlled and governed enterprises and accounting entity under substantial influence Revenues from other long-term securities and shares Revenues from other long-term financial assets Revenues from short-term financial assets Expense from financial assets Revenues from revaluation of securities and derivatives Expense for revaluation of securities and derivatives Expense for revaluation of securities and derivatives Change in reserves and adjustments in financial area Interest received Interest expense Other financial revenues Other financial revenues Transfer of financial revenues Transfer of financial expense (loss) from financial operations SOLIDATED PROFIT (LOSS) FROM FINANCIAL OPERATIONS Income tax on ordinary income due deferred ary income SOLIDATED ORDINARY INCOME Extraordinary expense Income tax on extraordinary income due deferred ordinary income SOLIDATED EXTRAORDINARY INCOME Transfer of profit or loss to partners (loss) of current accounting period SOLIDATED PROFIT (LOSS) FOR ACCOUNTING PERIOD WITHOUT EQUIVALENCE RATIO out of which: profit (loss) of current accounting period SELIDATED PROFIT (LOSS) IN EQUIVALENCE	36 37 38 39 40 41 42 43 44 45 46 47 48 49 50 51 52 53 54 55 56 57 58 59 60 61 62 63 64 65 66 67 68 69	0 0 0 0 0 0 0 0 0 1 082 5 196 855 475 860 413 0 0 0 9 052 9 052 4 057 5 796 -1 739 57 074 56 953 2 849 538 0 0 0	0 0 0 0 0 0 0 0 0 0 2 2 56 5 836 1 873 998 1 856 647 0 0 0 13 771 13 771 7 947 4 788 3 159 29 629 29 508 1 063 3 2 0 0 0 1 3 7 1 1 0 3 1 0 0 0 0 0 0 0 0 0 0 0 0 0 0 0 0 0 0 0
VII. 1. 2. 3. VIII. K. K. X. N. XI. O. XII. P. Profit CON Q. 1. 2. Ordir CON XIII. R. S. Extra CON T. Profit CON SHAF	Revenues from shares in controlled and governed enterprises and accounting entity under substantial influence Revenues from other long-term securities and shares Revenues from other long-term financial assets Revenues from short-term financial assets Expense from financial assets Revenues from revaluation of securities and derivatives Expense for revaluation of securities and derivatives Change in reserves and adjustments in financial area Interest received Interest received Interest received Interest renable Other financial revenues Other financial revenues Transfer of financial revenues Transfer of financial expense (loss) from financial operations SOLIDATED PROFIT (LOSS) FROM FINANCIAL OPERATIONS Income tax on ordinary income due deferred any income SOLIDATED ORDINARY INCOME Extraordinary revenues Extraordinary revenues Extraordinary revenues Extraordinary expense Income tax on extraordinary income due deferred ordinary income SOLIDATED EXTRAORDINARY INCOME Transfer of profit or loss to partners (loss) of current accounting period without minority shares minority profit (loss) of current accounting period	36 37 38 39 40 41 42 43 44 45 46 47 48 49 50 51 52 53 54 55 56 57 58 59 60 61 62 63 64 65 66 67 68	0 0 0 0 0 0 0 0 0 1 082 5 196 855 475 860 413 0 0 0 9 052 9 052 4 057 5 796 -1 739 57 074 56 953 2 849 538 0 0	0 0 0 0 0 0 0 0 0 0 0 2 2 256 5 836 1 873 998 1 856 647 0 0 13 771 13 771 7 947 4 788 3 159 29 629 29 508 1 063 3 2 0 0 0 0 1 3 771 1 1 063 1 1 063 1 063 1 0 0 0 0 0 0 0 0 0 0 0 0 0 0 0 0 0 0 0

CONSOLIDATED FINANCIAL STATEMENTS AS AT 31, 12, 2009

1. DEFINITION OF CONSOLIDATION	ON UNIT		æ				
1.1 a) Parent company EKOL, spol. s r.o. Name, registered address		Affiliate	yree lependence eg. cap. (influence)	rre egistered capital ticip-ation)	Consolidation method	ate financial atement	
Name, registered address	Suk	Affil	Degr of de	Sha in re (par	Cor	Dat of fi stat	
EKOL energo s.r.o. Křenová 65, Brno	Х		100%	100%	А	31. 12. 2009	
STREJČEK spol. s r.o.	Х		100%	100%	А	31. 12. 2009	
EKOL TURBO, a.s.Brno	Х		51%	51%	А	31. 12. 2009	
TENERGO Brno, a.s. Křenová 65, Brno		Х	50,0%	50,0%	В	31. 12. 2009	
EKOL, spol.s.r.o., Martin	Х		90%	90%	А	31. 12. 2009	

Note: Consolidation method: A – full consolidation method

B – proportional consolidation method

The financial statements of the above-mentioned companies were elaborated as at 31.12.2009 according to Czech regulations, except for EKOL, spol. s r.o., which has its registered address in the Slovak Republic.

1.1 b) Companies excluded from the consolidation duty

Name, registered address Reason for exemption from consolidation duty

E. T. E. o. o. o. Russia – 33 % The company does not submit any information.

Its share in the turnover of the consolidation unit is negligible.

EKOL GmbH Energsysteme The company does not submit any information. There were disagreements

concerning the management - the influence of the majority owner is unenforceable.

1.1 c) Consolidation system

Direct consolidation of all companies of the consolidation unit at the same time.

2 GENERAL INFORMATION

2.1 Average number of employees of the consolidation unit during the accounting period when the consolidated financial statements were prepared:

	Employees		of which man	aging staff
	2008	2009	2008	2009
Average number	246	270	12	13
Staff costs	111 415	107 386	9 013	8 012
of which: - wage cost	81 413	78 728	6 579	5 288
- remunerations to members of company bodies	0	0	0	0
- social and health insurance costs.	27 950	26 207	2 253	2 724
- social security expenses	2 052	2 452	212	264

2.2 The amount of remunerations, advance payments, loans and other receivables, liabilities and other performances, received or rendered guarantees and/or covenants to perform including pension scheme, both in monetary and natural form – to members of statutory, control and supervisory bodies including the former members of such bodies (including interest rate and main conditions):

Life insurance 60
To shareholders 210
To members of statutory 210

2.3 Survey of method of transformation of data from individual accounting to consolidated financial statements (CFS) (in thousands of CZK)

- included in the CFS are the amounts from each item of the Balance sheet
 and the Profit and Loss Account in the above-mentioned share values from the allied companies
- excluded from the CFS are share contributions to the full amount
- excluded from the CFS are mutual links in cost and expense items from services amounting to 43 624 thousand CZK.

CONSOLIDATED FINANCIAL STATEMENTS AS AT 31, 12, 2009

in thousands CZK	EKOL energo s.r.o.	STREJČEK spol. s r.o.	EKOL Turbo, a.s	Tenergo a.s.	EKOL, spol.s.r.o, Martin
Registered capital	105 000	926	1 020	5 000	3 443
Shares	106 443	4 963	1 020	5 000	21 646
Excluded from CFS	S:				
HV 2009			-15	4 817	454

as share in profit of the other shareholder in the above-mentioned companies.

- the amount of 139 207 thousand CZK as the balance of unpaid inter-company invoices is excluded on both sides from the sum of short-term receivables and short-term liabilities including loans.

2.4 Information on accounting methods and general accounting principles

- all accounting entities keep accounts in accordance with Czech regulations (transformation into the Czech accounting system is carried out for the organizational units abroad)
- charts of accounts and arrangement of items of statements are identical
- evaluation of property and liabilities is in conformity with the Accounting Act
- foreign currency is transferred to CZK with invoices received and issued by a fixed exchange rate fixed according to the CNB exchange rate at the first day of the month; at the end of the fiscal year, the conversion is made according to the CNB rate of exchange.
- the consolidation is carried out in conformity with the decree No. 500/02 Coll. and ČÚS No. 20

Changes as compared to the previous accounting periods:

a) changes in the method of evaluation (description, reason, amount):

0

b) changes in procedures of keeping accounts (description, reason, amount):

0

c) changes in methods of depreciation (description, reason, amount):

n

O

d) change in arrangement and definition of contents of items of consolidated financial statements (description, reason, amount):

changes resulting from Decree 500/2002 Coll.

- e) changes in purchase and residual prices of long-term property (as compared to previous period in connection with the exchange rate conversion of accounts of consolidated accounting entities with registered office abroad, which keep their accounts in foreign currency, minimally according to individual kinds of such property):
- f) share in profit (loss) independently or jointly controlled or managed person and person under substantial influence

data given under 2.3.

g) profit and loss from sale of inventory and long-term property between accounting entities of the consolidation unit:

Sale of inventory

Seller	Buyer	Goods on stock	Profit from sale
Ekol spol. s r.o. Brno	EKOL energo s.r.o. Brno	18 400	368
EKOL energo s.r.o. Brno	Ekol spol. s r.o. Brno	12 439	2 488

Sale of long-term property

Seller	Buyer	Property purchase price	Profit from sale
STREJČEK spol. s r.o.	EKOL energo s.r.o. Brno	31	28
STREJČEK spol. s r.o.	Ekol spol. s r.o. Brno	340	308

3 COMPLEMENTARY INFORMATION TO BALANCE SHEET AND PROFIT AND LOSS ACCOUNT

3.1 Comments on and grounds for change of equity of consolidated unit between two consolidations, especially in case of change of scope of consolidation unit and settlement of securities and shares issued by the consolidating accounting entity held by the consolidated accounting entities.

Between the consolidations of 2008 and 2009, the consolidation unit was expanded by the 90% share in EKOL, spol. s r.o., Slovak Republic, the purchase of the share in the amount of the proportional share of the equity of the subsidiary company.

The equity of the consolidated unit increased interannually from 519 160 thousand CZK to 575 265 thousand CZK, especially as a result of the achieved profit of the current accounting period amounting to 58 825 thousand CZK.

CONSOLIDATED FINANCIAL STATEMENTS AS AT 31, 12, 2009

3.1.1. Reasons for fluctuations of the profit (loss) between 2008 and 2009

a) Significant decrease in stock purchased within the group

In 2008 a significant transfer of stock between Ekol and EKOL Energo took place. As a result, a high volume of purchased stock was shown in the group – 141 260 thousand CZK in total – as at 31. 12. 2008, of which the group margin was 14 525 thousand CZK (consolidation adjustment in 2008). This stock was used up and/or sold in 2009.

As at 31. 12. 2009, the volume of stock purchased in the group was only 30 839 thousand CZK, the margin was 2 856 thousand CZK (consolidation adjustment in 2009).

The total effect on the 2009 profit (loss) was + 11 669 thousand CZK (-14 525 thousand CZK in 2008).

b) Property sales/contributions in the group

The effect on the profit/loss from property sale in the group was + 2 105 CZK in 2009, especially because the Seller's and the Buyer's appreciations were different. The effect on the profit/loss was negative in the previous year (-8 787 thousand CZK) due to the significant difference between the selling price and the residual price of the property sold by Ekol to EKOL energo.

3.2 Comments on data on:

- a) Due outstanding debts:
 - They are especially receivables overdue by more than 180 days in EKOL Brno, to which an adjustment of 100% has been created.

	Amount in thou	sands of CZK
Time	2008	2009
180 and more days	2 868	3079
b) Overdue payables	Amount in thou	sands of CZK
Time	2008	2009
180 and more days	0	0

 Receivables from accounting entities of the consolidation unit with date of maturity of more than 5 years;

0

- d) Payables to accounting entities of the consolidation unit with date of maturity of more than 5 years: 0
- 3.3 Total amount of further payables, if any (both non-monetary and monetary), which are not monitored in current accounting of individual enterprises of the consolidation unit and are not mentioned in the consolidated balance sheet:

They are especially payables resulting from leasing agreements of the parent company, whose total amount is 534 thousand CZK as at 31. 12. 2009 (1 119 CZK – 2008).

3.4 Revenues from routine activity in the following breakdown – domestic, foreign countries:

Main activity	Domestic		Foreign countries		Total		
Revenues from goods	2008	2009	2008	2009	2008	2009	
and services sold	346 735	580 934	534 564	300 010	881 299	880 944	

- 3.5 Character and commercial purpose of operations of accounting entities of the consolidation unit, if the risks or benefits from these operations are significant and if the publication of such risks or benefits is necessary to evaluate the financial situation of the accounting entity; information on the financial impact of such operations on the accounting entity

 0
- 3.6 Information on transactions made by the accounting entities of the consolidation unit with an allied party, including the volume of such transactions, the nature of the relation to the allied party and other information on such transactions, which is necessary to understand the financial situation of the accounting entity, if such transactions are significant and have not been made under ordinary market conditions.

3.7 Audit cost

Amount expended by the holding companies for the audit in the accounting period: 230 thousand CZK.

3.8 Significant events after the date of the financial statements

0

0

Brno, 16. 9. 2010

